2019 Action Plan for Housing & Community Development City of Burlington, Vermont

Prepared by Valerie Russell
Community & Economic Development Office
Room 32 – City Hall
149 Church Street
Burlington, VT 05401
(802) 865-7144
www.burlingtonvt.gov/CEDO

This document is available upon request in alternative format for persons with disabilities.

Table of Contents

Executive Summary	. 3
Lead & Responsible Agencies	11
Consultation	13
Participation & Outreach	21
Expected Resources	28
Annual Goals & Objectives	32
Projects	38
Geographic Distribution	51
Affordable Housing	53
Public Housing	55
Homeless & Other Special Needs Activities	57
Barriers to Affordable Housing	64
Other Actions 6	66
Program Specific Requirements	71
Appendix	75

Executive Summary

AP-05 Executive Summary - 24 CFR 91.200(c), 91.220(b)

1. Introduction

The 2019 Action Plan explains how the City plans to spend the Community Development Block Grant (CDBG) and HOME Investment Partnership Act (HOME) funds that the City receives from the U.S. Department of Housing & Urban Development (HUD), together with other leveraged resources, during the upcoming program year beginning on July 1, 2019. The national CDBG program is a principal revenue source to grow local communities and improve the quality of lives for low- and moderate- income residents. The HOME program is designed to create affordable housing for low-income households through building, buying, and/or rehabilitating housing for rent or homeownership.

The overall goal of these community planning and development programs is to develop viable communities by providing decent housing, expanded economic opportunities, and a suitable living environment, principally for low- and moderate-income persons. HUD administers these programs on a national basis and awards grants to entitlement communities and participating jurisdictions – including the City of Burlington – each year on a formula basis. The City in turn awards grants and loans to local nonprofits as well as providing direct services to residents and businesses through several CDBG-funded programs.

2. Summarize the objectives and outcomes identified in the Plan

This could be a restatement of items or a table listed elsewhere in the plan or a reference to another location. It may also contain any essential items from the housing and homeless needs assessment, the housing market analysis or the strategic plan.

Affordable housing continues to be the City's highest overall priority under this Consolidated Plan. Cost of housing, age of the housing stock and a low vacancy rate are three significant factors that contribute to the need for affordable housing in Burlington. For both renters and owners, at all income levels and across all household types, cost burden is the most pressing housing problem. Fifty five percent of all low- and moderate-renter households are cost-burdened. Cost burden is most acute among extremely low-income renters with 57% paying more than 30% of their income for housing.

In the 2018 Consolidated Plan, it is noted that there are a total of 230 affordable units in the City whose affordability restrictions will expire during the Consolidated Plan. It is also noted that over 47% of the

City's housing stock was built before 1950. The County rental vacancy rate, which is measured every six months by the firm of Allen & Brooks, runs below the national and regional rates, averaging between 2-4% over the last three years.

Due to these factors, the following initiatives are on the City's housing agenda during this 5 year Consolidated Plan: preserving as many affordable units as possible; creating new affordable units, renovating rental and owner-occupied affordable housing and promoting homeownership among income-qualified households. The City views investment of CDBG funds into activities that help residents to become and/or remain housed and living independently as an effective investment.

Economic opportunity is the City's next highest priority. As the state's largest city, Burlington must continue to be an economic engine for the region and state. The City uses CDBG to focus on job creation and retention through technical assistance for businesses, and to support low-income residents in business ownership through entrepreneurial training and loans. These effective and cost-efficient uses of CDBG resources create and retain businesses and jobs, leverage other resources, increase tax revenues to support City services, support local ownership, and revitalize neighborhoods.

The City has also historically used CDBG to address barriers to economic opportunity. Access to affordable, quality early child care is one example; this is an identified community priority and an activity with multiple long term impacts including: the ability of parents to get and keep a job, children's success in school, reduction of public safety costs, and ultimately the quality of the local workforce. In addition, low income persons need assistance in filing tax returns and developing financial literacy. The City chooses to be flexible in its funding choices in this area in order to respond to shifting needs and resources, emerging opportunities and crises, and changing economic conditions. Specific economic opportunity projects and activities are listed on pages in AP 38.

A suitable living environment is the City's third priority overall. The City has a limited capacity to fund social services out of municipal resources, and has historically used the maximum (15%) available CDBG resources to support the provision of social services by local nonprofits. The City also uses CDBG to support public facilities and infrastructure, as well as nonprofit facilities, where there is support for the project and no other resources. Finally, the redevelopment of brownfields is a priority for the City because it meets multiple objectives: it increases the tax base, reduces environmental hazards and, often, allows for the productive reuse of historic structures. These projects and activities can be found in AP 35 and AP 38.

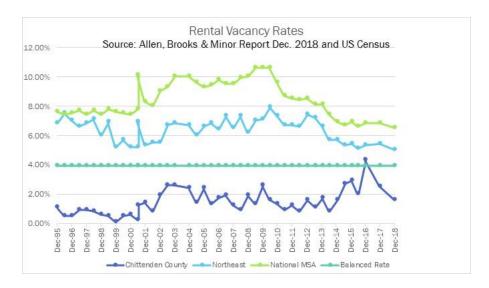
Geographic Distribution

In general, Burlington targets its CDBG and HOME funds to the City's Neighborhood Revitalization Strategy Area. The Neighborhood Revitalization Strategy Area (NRSA) includes census tracts 3, 4, 5, 6 and 10 – roughly, the Old North End, downtown and the waterfront, Ward One including the Riverside Avenue corridor, and the area west of Pine Street down to Flynn Avenue. The NRSA is shaded in purple on the map below.



NRSA

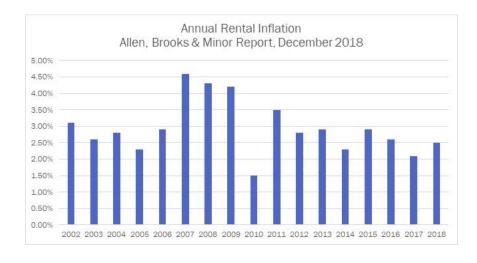
Rental Vacancy Rates



A rental vacancy rate between 3% and 5% is generally considered by most experts to be "balanced." When it falls below that level, a lack of supply will lead to escalating rents, leave people unable to find housing, and limit economic growth. The local rental vacancy rate, measured twice a year by the Allen & Brooks Report, is running at 1.8% in Chittenden County as of December 2018, a .8% decrease from 2017 and below the 'balanced' range.

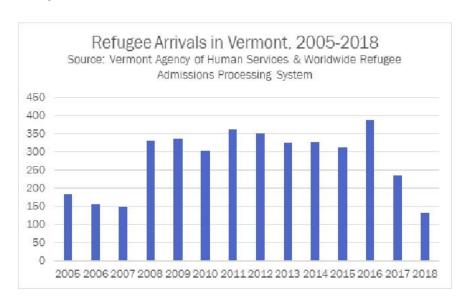
In all previous years, it ran well below national and regional rates which are reported by the Census Bureau and displayed in the graph above.

Annual Rental Inflation



The City of Burlington has a high percentage of renter households and the cost of rent increases at a significantly higher rate than that of homeownership. According to the 2016 Out of Reach study, the State of Vermont places 13th in the ability to afford a two-bedroom Fair Market Rate apartment. The annual income needed to afford a 2 bedroom apartment is over \$51,000 in the Burlington-South Burlington MSA; however the City of Burlington median household income is \$44,839.

Refugee Arrivals in Vermont



Burlington has seen major demographic changes in the last three decades. In 1980, Burlington was a city where 98.5% of its residents were white and only a half of one percent of residents didn't speak English proficiently. Now, 83.5% of city residents identity themselves as white and not Hispanic, representing a 15% change between 1980 and 2015. Much of this change has resulted from the resettlement of several thousand refugees in the Burlington area. Over 46 languages are spoken in the schools and the City. In Burlington schools, 35% are students of color; 16% take English Language Learner classes. According to the American Community Survey 2011-15 13.4% of Burlington households speak a language other than English at home, up from 10.4% in previous years. In South Burlington, that number is 12.1% and in Winooski that number is 15.3% up almost 2.5%. Winooski and Burlington represent the concentrations of immigrants in Chittenden County whose overall percentage of households speaking a language other than English is 9.1%.

3. Evaluation of past performance

This is an evaluation of past performance that helped lead the grantee to choose its goals or projects.

The 2019 Action Plan for the City of Burlington represents year 2 of the 5 Year 2018 - 2022 Consolidated Plan. Currently, the first year of the 2018 - 2022 Consolidated Plan has not been completed. Under the

Annual Action Plan

previous 2013 - 2017 Consolidated Plan we have completed five program years, the narrative below summarizes the progress made on goals set in 2013.

Outcome - increase the availability of/access to decent housing. Two of our goals were met at or above 100%, one goal was met at 80%, and two goals were not met. With the new direction from HUD, the City's goal of 10 transitional units was not pursued. The goal of 36 new special needs units (for seniors) overlapped a completion of Thayer Commons in 2012 yet it went into the 2013 Consolidated Plan.

Outcome - Increase the affordability of decent housing: Two goals were met at or above 100% and the goal of producing new affordable homeowner units achieved 66% of the goal.

Outcome - **increase the sustainability of decent housing:** The goal of housing retention exceeded 100%. Two goals, preservation and upgrading housing and rehabilitation of homeowner units achieved over 85% of the goal whereas the rehabilitation of rental units reached 78% because one rehab project of over 50 units is still in the works.

Outcome - increase the availability of/access to economic opportunity: All goals were met at or above 100%.

Outcome - increase the sustainability of economic opportunity: One goal, access to resources, achieved over 100% of the goal set. The second goal of reducing economic barriers through child care achieved 57% of the goal because several early childhood education programs decided to no longer apply for CDBG funding.

Outcome - increase the availability of /access to a suitable living environment: Three of the 4 goals achieved 100% or above over the five years. One goal, provide public services for at risk population with food insecurity, only achieved 30% of the goal because the Food Shelf no longer applied for public services funding after the first year due to the change in delivery of CDBG funds.

Outcome - increase the sustainability of a suitable living environment: This goal achieved a 70% success rate with the number of facilities improved. Because renovation projects take a long time to plan and execute, there are 3 projects still in process which will be counted next year.

Overall, the City of Burlington achieved successful completion of 16 of the 23 goals set in 2013.

The City is spending 75% of its CDBG and HOME dollars on high priority activities to include most housing and economic development projects. The remaining 25% is spent on medium priority activities. Burlington continues to focus almost 96% of expenditures assisting low-and moderate income persons.

4. Summary of Citizen Participation Process and consultation process

Summary from citizen participation section of plan.

The Community & Economic Development Office is the lead agency responsible for overseeing the development of the Action Plan and for administering the CDBG and HOME programs. The Citizen Participation Plan was followed for the development of this Plan. Public hearings were held in September 2018 and April 2019. The hearings were published in a local paper. Organizations were consulted, including the Continuum of Care.

The most meaningful way in which Burlington residents participate in the Action Plan process is their involvement in the nuts and bolts of spending decisions. Each of the City's eight wards (Neighborhood Planning Assemblies) elects a representative to the CDBG Advisory Board; and collectively, those residents have a majority voice in making recommendations to the Mayor about how to spend the City's CDBG funding each year. The NPAs are grassroots associations, created by City Charter, which exist in each of the City's wards and which meet monthly as organized, democratic forums where neighbors can learn about public issues that affect them and advise city government of their concerns and needs. The Board's recommendations have traditionally been adopted without change by the Mayor and City Council.

The City engaged in alternative public involvement techniques during the development of this Plan. The Plan was posted on the City's website and citizens were invited to comment via social media and email lists.

The public comment period began on April 10, 2019 and ended on May 10, 2019.

5. Summary of public comments

This could be a brief narrative summary or reference an attached document from the Citizen Participation section of the Con Plan.

During the Public Hearing a City Councilor commented that the allocation process including the CDBG Advisory Board is an inclusive way to involve the public. A comment was received via email from the State Office of Economic Opportunity that more public service funds should be allocated to service match for permanent supportive housing.

6. Summary of comments or views not accepted and the reasons for not accepting them

All comments were accepted.

7. Summary

To summarize, the following document represents the housing, community and economic development needs and priorities as well as the chosen projects and activities to implement for the City of Burlington's 2019 Action Plan.

PR-05 Lead & Responsible Agencies – 91.200(b)

1. Agency/entity responsible for preparing/administering the Consolidated Plan

Describe the agency/entity responsible for preparing the Consolidated Plan and those responsible for administration of each grant program and funding source.

Agency Role	Name		Department/Agency	
Lead Agency	BURLINGTON			
CDBG Administrator			Community and Economic Development Office	
HOPWA Administrator				
HOME Administrator		Commun	ity and Economic Development Office	
HOPWA-C Administrator				

Table 1 - Responsible Agencies

Narrative (optional)

The Community and Economic Development Office (CEDO) is a department of the City of Burlington. The department engages our community to build an equitable, healthy, safe, and vibrant city with opportunities for all. CEDO staff members and programs seek to foster economic vitality; preserve and enhance neighborhoods, quality of life, and the environment; and promote equity and opportunity for all residents of Burlington. In support of its mission, CEDO works in partnership with citizens, the public and private sector, and other City departments to: strengthen the quality of life in Burlington's neighborhoods; preserve and develop decent, safe and affordable housing opportunities; maintain and improve the vitality of Downtown, the Pine Street area and neighborhood business districts; encourage a thriving business sector; foster job growth and employment opportunities; increase civic engagement and citizen participation; support the delivery of human services; and revitalize Burlington's waterfront.

CEDO is funded through Federal and State grants, the Housing Trust Fund and a portion of General Fund dollars. CEDO divisions include: Community, Housing and Opportunity Programs, Sustainable Housing and Economic Development, and the Community Justice Center. In addition, CEDO has administrative/fiscal staff.

Consolidated Plan Public Contact Information

Valerie Russell

Community Development Specialist

CEDO

149 Church Street Room 32

Burlington, VT 05401

vrussell@burlingtonvt.gov

AP-10 Consultation - 91.100, 91.200(b), 91.215(l)

1. Introduction

The City of Burlington consults with numerous organizations in the development of the 5 Year Consolidated Plan, the Assessment of Fair Housing, and the Action Plan. The process includes formal and informal meetings, surveys, discussions and focus groups. The process of developing the Assessment of Fair Housing began in 2017 with a housing and neighborhood survey; the City received over 700 responses. The City also met with over 23 agencies, all of the Neighborhood Planning Assemblies, service beneficiaries, and residents in Burlington Housing Authority units. Over 2,400 postcards, in 3 different languages, were mailed to all residents of Burlington Housing Authority. This extensive outreach informed the strategic goals of both the Assessment of Fair Housing and the current 5 year Con Plan (2018-2023). It continued with a Public Hearing in September 2018 to hear community views on housing and community development needs, as well as comment on prior program year performance.

Between Dec. 2016 and July 2017, CEDO consulted with a number of groups, organizations and citizens, sharing or asking for data & for input on needs, priorities and other issues. Those groups & organizations included representatives of public and private agencies who serve children, seniors and people with disabilities, people living with HIV/AIDS, homeless and low-income residents. In addition, multiple housing agencies, health/mental health service agencies, regional & state government were consulted. In addition, a strong collaboration with United Way was developed regarding the application process.

Provide a concise summary of the jurisdiction's activities to enhance coordination between public and assisted housing providers and private and governmental health, mental health and service agencies (91.215(I))

Since 1983, the City has dedicated much of its housing and community development resources to supporting a network of nonprofit organizations to act as partners in producing & preserving affordable housing & protecting the City's most vulnerable residents. This nonprofit infrastructure functions as the principal housing & social services delivery system to help the City move towards its housing goals & alleviating poverty.

The housing & community development mission of Burlington is carried out by several City departments, a restricted revenue account, a municipal board & 2 municipal corporations.

Best practices are implemented for enhanced agency coordination for several community initiatives. Collaboration begins with a focus on assembling the right people or agencies at the table, clearly defining roles and responsibilities, sharing a common mission and developing good communication. This basic collective impact model has been effective for current collaborations.

The Homeless Alliance developed a common agenda and embraced several best practices including using a common assessment tool for permanent supportive housing, prioritizing those units for the most vulnerable, implementing a community wait list and using a shared information management system with the Balance of State.

The Opioid Alliance represents a coordinated effort to include the Burlington Police Department, United Way of Northwest Vermont, Agency of Human Services, UVM Medical Center, HowardCenter, the City and Dept. of Health along with other agencies. This collaboration relies on a collective impact approach, sharing data and coordinating between agencies.

One successful collaboration recently gained regional and national attention. In recognition that Housing is Health Care, Champlain Housing Trust, along with the UVM Medical Center, United Way of Northwest Vermont, Burlington Housing Authority, Community Health Centers of Burlington's Safe Harbor Clinic, Agency of Human Services, the Chittenden County Homeless Alliance and other partners purchased a former motel and renovated the property into 19 units of permanent supportive housing. Beacon Apartments quickly housed 19 vulnerable homeless neighbors from our community waitlist using Shelter plus Care vouchers to keep them housed along with wrap around case management on the premises as a best practice.

Members of the City government (multiple departments) and representatives of the University of Vermont, Champlain College, and University of Vermont Medical Center routinely meet with constituents, nonprofit representatives and land owners to address shared housing and community development challenges

Describe coordination with the Continuum of Care and efforts to address the needs of homeless persons (particularly chronically homeless individuals and families, families with children, veterans, and unaccompanied youth) and persons at risk of homelessness.

Chittenden County Homeless Alliance consists of a consortium of nonprofit organizations, local businesses, and local/state/federal agencies in the greater Burlington metropolitan area, with the City of Burlington's Community and Economic Development Office (CEDO) serving as the Collaborative Applicant. The Alliance meets quarterly with the Steering Committee meeting monthly. The Alliance coordinates services for families, youth and single adults who are homeless; coordination between the agencies is enhanced with member participation on both the steering committee and sub-committee levels.

The CoC coordinates the implementation of a housing and service system from outreach to housing to services that meet the needs of homeless individuals and families. Street outreach, Vermont 211, daytime shelter and meals all serve to reach the homeless and identify services/needs, including housing placement. Housing providers work to rapidly re-house or provide housing as quickly as possible & stabilize, while supportive service agencies provide case management and connect with additional

services. Providers serve the chronically homeless, families with children, veterans, unaccompanied youth & those at risk of homelessness.

Member agencies work together to meet the needs of chronically homeless, and recent efforts include an improved system of outreach, prioritization of resources, coordinated entry along with increased permanent supportive housing options for chronic homeless & support services. An emphasis includes housing retention (with services and case mgt) due to a low vacancy rate in this jurisdiction. Agencies work with local landlords to reduce the barriers of renting to chronically homeless.

The CoC providers work to identify, move into stable housing, & provide essential services for households with children who are homeless. Each CoC program that serves children has children's advocates or specially trained staff to ensure that the children's need for safety, nurturing, education, and stability are met.

The CoC partners with local, state & federal organizations to combat homelessness among veterans. Outreach has increased to local veterans at the local shelters. Previously un-identified veterans were enrolled in VA care & many are now housed through VA housing programs.

A continuum partner provides emergency services to youth ages 16-22 who have run away, are homeless, or at risk of homelessness. Supported housing includes emergency shelter and transitional housing for youth who have left foster care & are homeless. Youth are provided with individual/family counseling, mental health/substance abuse assessment and treatment, case management, medical services, educational planning, employment support, life skills, jobs training, and mentoring. Another local program provides job and life skills training to at-risk youth while helping them complete their high school education.

CDBG funds have been targeted to address emerging needs identified through the COC, Entitlement 17 Public Service funds were used to fund housing navigation for permanent supportive housing programs.

Describe consultation with the Continuum(s) of Care that serves the jurisdiction's area in determining how to allocate ESG funds, develop performance standards for and evaluate outcomes of projects and activities assisted by ESG funds, and develop funding, policies and procedures for the operation and administration of HMIS

ESG funding allocations are made by the State of Vermont. Several state offices, including the Office of Economic Opportunity which administers ESG participate actively in the CoC and its numerous committees, including strategic planning and coordinated entry. VT's Emergency Solutions Grant funds are blended with state funds and administered under the Housing Opportunity Grant Program. This year, there were 6 organizations in the CoC that received funding. Funding decisions are based on thorough knowledge of this Continuum's operations and priorities, with an emphasis on how best to realize value for investment. The State solicits specific feedback from the CoCs and stakeholders through

presentations, discussions, and surveys regarding priorities and how to allocate ESG funds to eligible activities as well provide an annual review of funding priorities and performance.

The Chittenden Homeless Alliance has developed a single HMIS with the Vermont Balance of State including joint governance, policies and procedures. One of our CoC-funded projects supports the HMIS lead of the Institute of Community Alliances. The Alliance is working to expand the number of agencies using HMIS, coordinated entry and a community wait list. The Alliance members use ServicePoint HMIS and the CoC will utilize reports and information for strategic planning,

2. Describe Agencies, groups, organizations and others who participated in the process and describe the jurisdiction's consultations with housing, social service agencies and other entities

Table 2 – Agencies, groups, organizations who participated

1	Agency/Group/Organization	CHAMPLAIN VALLEY OFFICE OF ECONOMIC OPPORTUNITY	
	Agency/Group/Organization Type	Services - Housing Services-homeless Services-Health Services-Education	
	What section of the Plan was addressed by Consultation?	Service-Fair Housing Homeless Needs - Chronically homeless Homeless Needs - Families with children Anti-poverty Strategy Fair Housing	
	Briefly describe how the Agency/Group/Organization was consulted. What are the anticipated outcomes of the consultation or areas for improved coordination?	This Agency was consulted on needs, progress, and upcoming goals.	
2	Agency/Group/Organization	COMMITTEE ON TEMPORARY SHELTER	
	Agency/Group/Organization Type	Services-homeless	
	What section of the Plan was addressed by Consultation?	Homeless Needs - Chronically homeless Homeless Needs - Families with children Homelessness Strategy	
	Briefly describe how the Agency/Group/Organization was consulted. What are the anticipated outcomes of the consultation or areas for improved coordination?	This agency was consulted on needs, progress, and upcoming goals.	
3	Agency/Group/Organization	CHAMPLAIN HOUSING TRUST	
	Agency/Group/Organization Type	Housing	
	What section of the Plan was addressed by Consultation?	Housing Need Assessment	

	Briefly describe how the Agency/Group/Organization was consulted. What are the anticipated outcomes of the consultation or areas for	This agency was consulted on needs, progress, and upcoming goals.		
	improved coordination?			
4	Agency/Group/Organization	Vermont Agency of Human Services		
	Agency/Group/Organization Type	Other government - State		
	What section of the Plan was addressed by Consultation?	Homelessness Strategy Coordination of funds and services		
	Briefly describe how the Agency/Group/Organization was consulted. What are the anticipated outcomes of the consultation or areas for improved coordination?	The agency was involved in the review of potential CDBG projects and consulted on upcoming goals and strategies.		
5	Agency/Group/Organization	Continuum of Care		
	Agency/Group/Organization Type	Services-homeless		
	What section of the Plan was addressed by Consultation?	Homeless Needs - Chronically homeless Homeless Needs - Families with children Homelessness Needs - Veterans Homelessness Needs - Unaccompanied youth Homelessness Strategy		
	Briefly describe how the Agency/Group/Organization was consulted. What are the anticipated outcomes of the consultation or areas for improved coordination?	Members of the Continuum were consulted to update homeless progress, strategies, and goals. They were also consulted to review and comment on the Plan.		
6	Agency/Group/Organization	BURLINGTON HOUSING AUTHORITY		
	Agency/Group/Organization Type	РНА		
	What section of the Plan was addressed by Consultation?	Public Housing Needs HOPWA Strategy		

	Briefly describe how the Agency/Group/Organization was consulted.	This agency was consulted for the needs assessment, market
	What are the anticipated outcomes of the consultation or areas for	analysis, and status of public housing programs.
	improved coordination?	

Identify any Agency Types not consulted and provide rationale for not consulting

There were no agencies not consulted in our process.

Other local/regional/state/federal planning efforts considered when preparing the Plan

Name of Plan	Lead Organization	How do the goals of your Strategic Plan overlap with the goals of each plan?
		The goals to prevent homelessness, rapidly re-house the homeless, provide for basic needs, increase
Continuum of	CEDO	permanent housing overlap with our Strategic Plan goals to preserve affordable housing units,
Care	CEDO	increase permanent supportive housing beds, protect the vulnerable through public services to the
		homeless and anti-poverty strategies.
planDT\/	City of Burlington -	The goals of economic development and increasing housing options overlap with planBTV's goals
planBTV	Planning & Zoning	and recommendations for the City of Burlington and the downtown/waterfront areas.
	Chittenden Regional	There is a coordination with regional transportation and CEDS (Comprehensive Economic
ECOS	Planning	
	Commission	Development Strategy) for the City and then the County as a whole.
Housing Action CEDO		The goals of the Housing Action Plan are incorporated in the strategic plans for affordable housing
Plan	CEDO	and addressing the barriers to housing across the economic spectrum.

Table 3 – Other local / regional / federal planning efforts

Narrative (optional)

Continuum partners include agencies representing health which include the University of Vermont Medical Center and Community Health Centers of Burlington; agencies representing mental health and youth facilities (Howard Center and Spectrum); economic services, temporary assistance and food stamps (AHS – Economic Services). Other divisions within City Government include victim services, lead program and housing services. Additionally, the private sector enhances the City's community development and housing efforts. Architects, engineers and attorneys assist nonprofit developers by providing skills and services to implement housing projects. Burlington's banks have responded to a changing market and changing obligations under the federal Community Reinvestment Act by finding a number of innovative ways of support new housing models, housing organizations and approaches to affordable housing production. Local lenders also support neighborhood revitalization and small business development, financial education, and free tax preparation services for low-income taxpayers. The Burlington business community has been actively represented on most community advisory committees. They have provided resources and opportunities for residents to improve their quality of life.

AP-12 Participation - 91.105, 91.200(c)

1. Summary of citizen participation process/Efforts made to broaden citizen participation Summarize citizen participation process and how it impacted goal-setting

A public hearing was held in the fall of 2018 to review the achievements published in the Consolidated Annual Performance and Evaluation Report (CAPER) and also hear any citizen input on housing and community development needs for the City. A notice about the availability of funds was published online and in Seven Days in December of 2018 and a direct email notice provided to over 100 nonprofits, City departments and residents about the funding. An informational workshop was held for applicants. All applications are published online on the City of Burlington's website. The CDBG Advisory Board held three meetings in December 2018 – March 2019 to review all applications; the Board is comprised of representatives from the local Neighborhood Planning Assemblies, Mayoral selections, representatives of state agencies and local grant making agencies. These citizens make the recommendations on how to spend CDBG funds locally, and these recommendations are conveyed to the Mayor and City Council. These recommendations are the foundation for the Action Plan. The recommendations of the Advisory Board are published online along with the draft Action Plan. An advertised public hearing was held on May 13, 2019 on housing and community development needs in the City, the Advisory Board recommendations, and the draft Action Plan. The Plan was available for public comment for 30 days with outreach on social media (Facebook and Twitter) and the City of Burlington's website. These numerous efforts were made to broaden citizen participation in the City.

Citizen Participation Outreach

Sort Ord er	Mode of Outrea ch	Target of Outrea ch	Summary of response/attenda nce	Summary of comments received	Summary of comme nts not accepted and reasons	URL (If applicable)
1	Public Hearing	Non- targeted/broad community	In September of 2018, the City held a Public Hearing in conjunction with City Council and received several positive comments regarding the use of CDBG funds and the accomplishments. There were all 12 council members present, the Mayor, the City Attorney, the CAO and approximately 25 members of the public. The meeting was also broadcast on the local government channel.	Council members commented on the need for affordable housing, and funding to address the opioid epidemic, they had questions about rental assistance and using CDBG funds for service match, as well as the impact of student housing on the housing market.		

Sort Ord	Mode of Outrea	Target of Outrea	Summary of	Summary of	Summary of comme	URL (If applicable)
er	ch	ch	response/attenda	comments receiv	nts not accepted	
			nce	ed	and reasons	
			Notice of funding			
			availability for the			
			2019 CDBG Action			
		Non-	Plan was			
2	Newspaper Ad	targeted/broad	advertised on	Not applicable	Not applicable	
		community	November 21,			
			2018 in the Seven			
			Days paper to the			
			general public.			
			One workshop was			
			held for potential			
			grantees in			
		Nonnrofits 0	December, 2018 to			
3	Dublic Mosting	Nonprofits & Potential	offer technical			
3	Public Meeting		assistance.			
		Grantees	Approximately 10			
			people attended			
			from a variety of			
			nonprofits.			

Sort Ord er	Mode of Outrea ch	Target of Outrea ch	Summary of response/attenda nce	Summary of comments received	Summary of comme nts not accepted and reasons	URL (If applicable)
4	Internet Outreach	Non- targeted/broad community	The applications for CDBG funding were placed on the CEDO/City of Burlington website from the end of January through the end of March. At the end of March, the applications recommended for funding were also noted on the website. The applications remain available for view online.	No comments have been received.	Not applicable	www.burlingtonvt.gov/C EDO

Sort Ord	Mode of Outrea	Target of Outrea	Summary of	Summary of	Summary of comme	URL (If applicable)
er	ch	ch	response/attenda	comments receiv	nts not accepted	
			nce	ed	and reasons	
			An ad was placed			
			in Seven Days			
			newspaper on			
			April 10th as a			
		Non-	legal notice for the			
5	Newspaper Ad	targeted/broad	public meeting on			
		community	May 13th and the			
			opening of the			
			public comment			
			period for the			
			2019 Action Plan.			

Sort Ord er	Mode of Outrea ch	Target of Outrea ch	Summary of response/attenda	Summary of comments receiv	Summary of comme nts not accepted	URL (If applicable)
EI	CII	CII	nce	ed	and reasons	
				A comment was received from the State OEO	una reasons	
6	Internet Outreach	Non- targeted/broad community	The 2019 Action Plan was published online on the CEDO/City of Burlington website during the public comment period. Over 100 individuals and nonprofits, in addition to the CoC, received an email link to the Plan.	strongly encouraging more public service funds to be allocated to supportive services for permanent supportive housing to match existing COC rental assistance, and emphasizing the need for		
				supportive services funds for the homeless.		

Sort Ord	Mode of Outrea	Target of Outrea	Summary of	Summary of	Summary of comme	URL (If applicable)
er	ch	ch	response/attenda nce	comments receiv ed	nts not accepted and reasons	
7	Public Hearing	Non- targeted/broad community	A public hearing was held on Monday, May 13th. Attendance included all the City Council and the Mayor as well as members of the public.	A City Councilor commented that our allocation process, which uses the recommendation s of the volunteer CDBG Advisory Board is an excellent and equitable practice.		

Table 4 – Citizen Participation Outreach

Expected Resources

AP-15 Expected Resources – 91.220(c)(1,2)

Introduction

In this section, the City identifies the federal, state, local, and private resources expected to be available to the jurisdiction to address the priority needs and specific objectives in the Strategic Plan. The City's Entitlement includes CDBG and HOME funds. The City has also received a \$2.4 million dollar Healthy Homes Lead Grant. There are local agencies that receive Essential Services Grant funding from the state. The City is the Collaborative Applicant for the McKinney-Vento Homeless Assistance Act funds but does not receive this funding; it goes directly to the local providers

Anticipated Resources

Program	Source	Uses of Funds	Expected Amount Available Year 1 Exp				Expected	Narrative Description
	of Funds		Annual Allocation: \$	Program Income: \$	Prior Year Resources: \$	Total: \$	Amount Available Remainder of ConPlan \$	
CDBG	public - federal	Acquisition Admin and Planning Economic Development Housing Public Improvements Public Services	783,216	210,428	17,442	1,011,086	2,160,000	The City expects to leverage significant federal, state, local and private resources over the course of the Consolidated Plan.

Annual Action Plan 2019

Program	Source	Uses of Funds	Expe	cted Amour	nt Available Ye	ar 1	Expected	Narrative Description
	of Funds		Annual Allocation: \$	Program Income: \$	Prior Year Resources: \$	Total: \$	Amount Available Remainder of ConPlan \$	
HOME	public -	Acquisition						
	federal	Homebuyer						
		assistance						
		Homeowner rehab						
		Multifamily rental						
		new construction						
		Multifamily rental						
		rehab						
		New construction						
		for ownership						
		TBRA	427,103	0	133,041	560,144	1,619,010	

Table 5 - Expected Resources - Priority Table

Explain how federal funds will leverage those additional resources (private, state and local funds), including a description of how matching requirements will be satisfied

The City anticipates that approximately \$12.9 million in Low Income Housing Tax Credits(not all allocated in the City) \$ 17 million in Section 8 resources, and \$1.1 million (\$5.7 million over 5 years) in McKinney-Vento Homeless Assistance Act will be available to address needs and objectives identified in the Plan. (These are not resources that the City receives or controls.) The City also received a \$2.9 million dollar Healthy Homes Lead Grant.

Overall, the City expects to leverage \$23,8 million in state, local, private and other federal resources for its CDBG- and HOME-funded activities. These are funds that the City and its subgrantees expect to raise for their budgeted activities as well as funds that the City expects outside entities to invest in development activities.

The City will meet or exceed the requirement that "contributions must total not less than 25% of funds drawn from the jurisdiction's HOME Investment Trust Fund Treasury account in that fiscal year," excluding funds drawn for administrative and planning costs pursuant to 24 CFR 92.207. Sources of matching funds include, but are not limited to, the Vermont Housing and Conservation Trust Fund, the Burlington Housing Trust Fund, waiver of impact fees, and private debt financing secured by property owners and nonprofit organizations.

Annual Action Plan 2019

If appropriate, describe publically owned land or property located within the jurisdiction tha
may be used to address the needs identified in the plan

There is no City owned land or property that is appropriate to be used to address the needs identified in the Plan.

Annual Goals and Objectives

AP-20 Annual Goals and Objectives

Goals Summary Information

Sort Order	Goal Name	Start Year	End Year	Category	Geographic Area	Needs Addressed	Funding	Goal Outcome Indicator
1	DH 2.1	2018	2022	Affordable	NEIGHBORHOOD	AFH - Maintain or	CDBG:	Rental units
	Acquire/Rehab -			Housing	REVITALIZATION	Preserve Affordable	\$121,488	rehabilitated: 60
	Rental or Owner				STRATEGY AREA	Housing		Household Housing Unit
	Units							Homeowner Housing
								Rehabilitated: 5
								Household Housing Unit
2	DH 1.4 Promote	2018	2022	Affordable	City-Wide	AFH -Housing Resources	CDBG: \$0	Direct Financial
	new			Housing		to LMI residents,	HOME: \$0	Assistance to
	homeownership					homeowner		Homebuyers: 5
	buyer assist							Households Assisted
3	DH 2.2 Protect the	2018	2022	Affordable	NEIGHBORHOOD	AFH - Maintain or	CDBG:	Rental units
	Vulnerable - Lead			Housing	REVITALIZATION	Preserve Affordable	\$25,000	rehabilitated: 56
	Hazard				STRATEGY AREA	Housing		Household Housing Unit
						AFH -Housing Resources		Homeowner Housing
						to LMI residents,		Rehabilitated: 4
						homeowner		Household Housing Unit
4	DH 1.1 Protect the	2018	2022	Affordable	City-Wide	AFH - Increase Affordable	CDBG: \$0	Housing for Homeless
	Vulnerable - New			Housing		Housing Opportunities	HOME: \$0	added: 0 Household
	Perm Supp Hous			Homeless				Housing Unit

Sort Order	Goal Name	Start Year	End Year	Category	Geographic Area	Needs Addressed	Funding	Goal Outcome Indicator
5	DH1.2 Protect the	2018	2022	Affordable	City-Wide	AFH - Increase Affordable	HOME:	Rental units
	Vulnerable New			Housing		Housing Opportunities	\$289,973	constructed: 70
	Special Need Hsng			Non-Homeless				Household Housing Unit
				Special Needs				
6	DH 1.3 Create New	2018	2022	Affordable	City-Wide	AFH - Increase Affordable	CDBG:	Rental units
	Affordable Housing			Housing		Housing Opportunities	\$80,000	constructed: 0
							HOME: \$0	Household Housing Unit
7	DH 3.1 Protect the	2018	2022	Affordable	City-Wide	AFH - Maintain or	CDBG: \$0	Public service activities
	Vulnerable Hsng			Housing		Preserve Affordable	HOME: \$0	for Low/Moderate
	Retention Svcs			Homeless		Housing		Income Housing Benefit:
				Non-Homeless		AFH -Housing Resources		90 Households Assisted
				Special Needs		to LMI residents,		
						homeowner		
8	EO 1.1 Support	2018	2022	Non-Housing	NEIGHBORHOOD	AFH - Increase	CDBG:	Businesses assisted: 120
	Microenterprises			Community	REVITALIZATION	Employment/Economic	\$40,000	Businesses Assisted
				Development	STRATEGY AREA	Opportunities		
					City-Wide			
9	EO 1.2	2018	2022	Non-Housing	NEIGHBORHOOD	AFH - Increase	CDBG: \$0	Jobs created/retained: 2
	Retain/Create Jobs			Community	REVITALIZATION	Employment/Economic	HOME: \$0	Jobs
				Development	STRATEGY AREA	Opportunities		
10	EO 1.3 Reduce	2018	2022	Non-Housing	NEIGHBORHOOD	Reduce Barriers to	CDBG:	Public service activities
	Economic Barriers -			Community	REVITALIZATION	Economic Opportunities	\$58,018	other than
	Early Childhood			Development	STRATEGY AREA			Low/Moderate Income
								Housing Benefit: 100
								Persons Assisted

Sort Order	Goal Name	Start Year	End Year	Category	Geographic Area	Needs Addressed	Funding	Goal Outcome Indicator
11	EO 1.4 Reduce	2018	2022	Non-Housing	NEIGHBORHOOD	Reduce Barriers to	CDBG:	Public service activities
	Economic Barriers -			Community	REVITALIZATION	Economic Opportunities	\$34,464	other than
	Access Resources			Development	STRATEGY AREA			Low/Moderate Income
								Housing Benefit: 620
								Persons Assisted
12	SL 1.1 Provide	2018	2022	Homeless	NEIGHBORHOOD	Provide Public Services	CDBG: \$0	Public service activities
	Public Services				REVITALIZATION	to At Risk Population	HOME: \$0	for Low/Moderate
	Homeless				STRATEGY AREA	Protect the Vulnerable		Income Housing Benefit:
					City-Wide			41 Households Assisted
								Homeless Person
								Overnight Shelter: 350
								Persons Assisted
13	SL 1.2 Provide	2018	2023	Non-Housing	NEIGHBORHOOD	Provide Public Services	CDBG:	Public service activities
	Public Services			Community	REVITALIZATION	to At Risk Population	\$25,000	other than
				Development	STRATEGY AREA	Protect the Vulnerable		Low/Moderate Income
								Housing Benefit: 15
								Persons Assisted
14	SL 1.3 Improve	2018	2022	Non-Housing	NEIGHBORHOOD	Improve Public Facilities	CDBG:	Public Facility or
	Public Facilities &			Community	REVITALIZATION	or Infrastructure	\$412,972	Infrastructure Activities
	Infrastructure			Development	STRATEGY AREA			other than
								Low/Moderate Income
								Housing Benefit: 42000
								Persons Assisted

Sort	Goal Name	Start	End	Category	Geographic Area	Needs Addressed	Funding	Goal Outcome Indicator
Order		Year	Year					
15	SL 1.4 Remediation	2018	2022	Affordable	NEIGHBORHOOD	Clean-up of	CDBG:	Brownfield acres
	of Brownfields			Housing	REVITALIZATION	Contaminated Sites	\$35,000	remediated: 1 Acre
				Non-Housing	STRATEGY AREA		HOME: \$0	
				Community				
				Development				
16	Planning and	2018	2022	Planning,	City-Wide	Planning and	CDBG:	Other: 1 Other
	Administration			Administration,		Administration	\$156,643	
				Fair Housing			HOME:	
							\$42,710	

Table 6 – Goals Summary

Goal Descriptions

1	Goal Name	DH 2.1 Acquire/Rehab - Rental or Owner Units
	Goal Description	During this Action Plan CDBG funds will be used for the rehabilitation of multiple CHT rental units as well as CEDO's Housing Improvement Program for homeowners.
2	Goal Name	DH 1.4 Promote new homeownership buyer assist
	Goal Description	Although no CDBG funds will be allocated, it is anticipated that 5 LMI households will achieve homeownership via the Section 8 Homeownership Program or CHT's Shared Equity Program.
3	Goal Name	DH 2.2 Protect the Vulnerable - Lead Hazard
	Goal	During this Action Plan, 56 rental units and 4 homeowner units will receive lead hazard reduction services.
	Description	

4	Goal Name	DH 1.1 Protect the Vulnerable - New Perm Supp Hous
	Goal Description	At Laurentide, 11 new units will be created, anticipated units were included in last years 2018 Action Plan Goal Outcome Indicators, to avoid duplication they are not projected here.
5	Goal Name	DH1.2 Protect the Vulnerable New Special Need Hsng
	Goal Description	During this Action Plan HOME funds will be used for the 70 unit Juniper Apts. affordable housing development.
6	Goal Name	DH 1.3 Create New Affordable Housing
	Goal Description	During this Action Plan CDBG funds will be used for the 76 unit Laurentide affordable housing development, anticipated units were reported in the 2018 Action Plan Goal Outcome Indicators, to avoid duplication they are not reported here. For reporting purposes 11 of those units will be counted under the DH 1.1 goal - PSH for the homeless, but all funding will be accounted for under this goal.
7	Goal Name	DH 3.1 Protect the Vulnerable Hsng Retention Svcs
	Goal Description	Under the previous 2018 Action Plan, funds were allocated for a 2-year program to assist seniors to live independently through homesharing and senior services. Although no 2019 funds have been allocated program outcomes will extend into this year.
8	Goal Name	EO 1.1 Support Microenterprises
	Goal Description	During this Action Plan the City will allocate funds to two microenterprise programs with a focus on refugees, and businesses within the NRSA.
9	Goal Name	EO 1.2 Retain/Create Jobs
	Goal Description	Although no CDBG funds will be allocated, CEDO's Sustainable Economic Development program will deliver revolving loans and technical assistance to larger businesses who will retain or create jobs.
10	Goal Name	EO 1.3 Reduce Economic Barriers - Early Childhood
	Goal Description	During this Action Plan CDBG funds have been allocated to two early childhood education programs.

0 111			
Goal Name	EO 1.4 Reduce Economic Barriers - Access Resources		
Goal	During this Action Plan, CDBG funds have been allocated to a workforce development program and the Volunteer Income		
Description	Tax Assistance program to reduce barriers to economic resources and opportunities.		
Goal Name	SL 1.1 Provide Public Services Homeless		
Goal	Although no CDBG funds will be allocated, two programs funded during the 2018 Action Plan will continue to provide		
Description	services for survivors of domestic violence, as well as provide housing first case management services for persons		
	experiancing homelessness who will receive Shelter + Care vouchers for PSH. These programs were funded for two years,		
	so their outcomes will be reported at the end of the 2019 program year.		
Goal Name	SL 1.2 Provide Public Services		
Goal	During this Action Plan, CDBG funds will be allocated to an afterschool youth services program.		
Description			
Goal Name	SL 1.3 Improve Public Facilities & Infrastructure		
Goal	During the 2019 Action Plan, CDBG funds have been allocated for the renovation of a neighborhood community center		
Description	and infrastructure and Public Facility improvements in the NRSA.		
Goal Name	SL 1.4 Remediation of Brownfields		
Goal	During this Action Plan, CDBG funds have been allocated to brownfield remediation, with a focus on economic		
Description	development and affordable housing within the NRSA.		
Goal Name	Planning and Administration		
Goal	To support the capacity of the nonprofit institutional delivery structure in the City; pursue state and federal resources in		
Description	support of City initiatives; implement City planning efforts; administer community and economic development programs;		
•	and support fair housing efforts in the City.		
	Description Goal Name Goal Description Goal Name Goal Description Goal Name Goal Description Goal Name Goal Description Goal Name Goal Description Goal Name Goal		

Projects

AP-35 Projects – 91.220(d)

Introduction

This part of the Action Plan provides a summary of the eligible projects and activities that will take place during the program year to address the priority needs and specific objectives outlined in the Strategic Plan. The eligible projects are associated with at least one priority need and at least one or more goals. During this Consolidated Plan, most activities will be grouped, whenever possible, into larger projects to highlight the themed target areas for funding. In addition, HUD has provided Goal Outcome Indicators to describe the planned accomplishments for each project.

Projects

#	Project Name
1	Housing and Homelessness Services
2	Preserving & Increasing Affordable Housing Opportunities
3	Non-Homeless Housing Retention
4	MicroEnterprise Assistance
5	Burlington's Sustainable Economic Development Program
6	Neighborhood Development
7	Burlington Brownfields Program
8	Public Service Economic Opportunity
9	Childcare & Early Childhood Education
10	Youth Services
11	CDBG and HOME Administration

Table 7 - Project Information

Describe the reasons for allocation priorities and any obstacles to addressing underserved needs

The all-volunteer CDBG Advisory Board followed both the City's Anti-Poverty Strategy and Consolidated Plan priorities in their review of project applications

• CDBG Public Services areas were clustered in two groups, and each year applications are requested for a particular grouping. Two-year grants will be funded from the applications received each year. A minimum of 80% of the available funding will be earmarked for these 2-year grants for the themed impact areas. Programs will not be eligible to reapply until their area opens again, most likely in two years. This year applications were sought for Early Childhood Education and Youth Services Programs. Economic opportunity programs could apply for the

remaining 20% of available funding as annual (1-year) grants.

More focus will be placed on impact and moving people out of poverty and not numbers served. In addition, emphasis will be placed on projects that demonstrate efficiencies or collaboration, or a project proposal seeking to implement such efficiencies.

The biggest obstacle to addressing underserved needs continues to be insufficient resources. The City will continue to pursue additional federal, state and private resources but does not expect to overcome the obstacle of shrinking public resources. The City will also continue to work with partners to leverage funds, prioritize resources for those in greatest need and engage in collective impact initiatives.

Other obstacles to meeting underserved needs include:

- Limited land available in the city for housing and commercial development;
- Community tension between the need for development and the desire to preserve the status quo, between the need to rehabilitate and maintain the housing stock and the desire for architectural and historic preservation;
- The requirements around criminal, eviction and credit histories in rental housing placement and hoarding / housekeeping issues, as well as no cause eviction, in rental housing stability;
- The lack of availability of transportation, especially for residents with special needs and for second shift and weekend work, acerbated by a regional mismatch in the balance of job growth and housing development;
- Benefits "cliffs" which, together with a lack of understanding among residents, businesses and service providers about the asset and earnings limits that often vary between different income support programs, are a disincentive to increased earnings;
- Lack of small-scale risk capital financing;
- Non-accessible, and therefore non-functional, space in vacant upper stories of existing buildings;
 and
- A regional imbalance between the growth of regional employment and tax revenues and the budgetary burdens associated with its high concentrations of low-income residents, magnified by the high proportion of tax-exempt property within the City.

2019 CDBG Applicants - Public Service

Proj #	Project/Program	Organization	Amount Requested	Recommended Award
	Early Childhood Ed/Childcare			
PS1	ECHO Early Learning**	ECHO	\$50,000	\$31,000
PS2	Lund Early Childhood Ed Program**	Lund	\$40,000	\$27,018

	Youth Services			
PS3	Elementary Afterschool Program**	Sara Holbrook Community Center	\$25,000	\$25,000
PS4	Dream Summer Daycamp		\$40,000	\$0
F 34	Scholarships**	The Dream Program Inc		
	Economic Opportunity			
PS5	YouthBuild	ReSource	\$15,000	\$0
PS6	Volunteer Income Tax Assistance	CVOEO -Chittenden Community	\$10,000	\$10,000
F30	Program	Action		
	** Two Year Grants	TOTAL AMOUNT REQUESTED	\$180,000	
	*ESTIMATE	AMOUNT AVAILABLE ENT 19	\$93,018	\$93,018
		DIFFERENCE	(\$86,982)	

2019 CDBG Applicants - Development

Proj #	Project/Program	Organization	Amount Requested	Recommended Amount
	Housing			
D1	Laurentide Apartments aka Cambrian Rise	Champlain Housing Trust	\$100,000	\$80,000
D2	BRHIP/ONE	Champlain Housing Trust	\$30,000	\$23,811
	Neighborhood Development			
D3	St. Joseph's Community Center aka Old North End CC	Champlain Housing Trust	\$227,000	\$185,044
D4	CHCB Safe Harbor Health Center Infrastructure Upgrade	Community Health Centers of Burlington	\$53,940	\$0
	Economic Development			
D5	Womens Small Business Program	Mercy Connections	\$65,000	\$0
D6	Financial Futures Micro Business Dev. Program	CVOEO	\$57,824	\$40,000
		TOTAL AMOUNT REQUESTED	\$533,764	
	*ESTIMATE	DEV FUNDS AVAILABLE - ENT 19	\$328,855	\$328,855
		DIFFERENCE	(\$204,909)	\$0

2019 CEDO CDBG Applications

Project/Program	Organization	Amount Requested	Recommended Amount
Public Service - Econ Opportunity			
Preparing Targeted Populations for Construction	CEDO		
Jobs		\$25,000	\$24,464
Development - Neighborhood Development			
Neighborhood Revitalization Strategy	CEDO	\$45,000	\$40,000
Burlington Brownfields Program	CEDO	\$35,000	\$35,000
Development - Housing			
Affordable Housing Initiatives	CEDO	\$100,000	\$97,678
CEDO Lead Program	CEDO	\$25,000	\$25,000
	TOTAL REQUESTED	\$230,000	\$222,142
	ENT 19 Funds Available	\$204,700	
	Unspent ENT 18 Funds	\$17,442	
	Total Available Funds	\$222,142	

2019 HOME Projects

Project	Organization	HOME FUNDS
Juniper Apts. at Cambrian Rise	Cathedral Square	\$298,973*
CHDO Operating Grant	Champlain Housing Trust or Cathedral Square Corporation	\$21,355
CHDO 2018 Reserve Project	Champlain Housing Trust or Cathedral Square Corporation	\$64,065

^{*}With assumption that \$408,040 in M17 and M18 HOME will go to this project

AP-38 Project Summary

Project Summary Information

1	Project Name	Housing and Homelessness Services
	Target Area	NEIGHBORHOOD REVITALIZATION STRATEGY AREA City-Wide
	Goals Supported	SL 1.1 Provide Public Services Homeless
	Needs Addressed	AFH -Housing Resources to LMI residents, homeowner Provide Public Services to At Risk Population Protect the Vulnerable
	Funding	: funded in 2018 for 2 year period
	Description	To provide shelter, case management, and services for our most vulnerable citizens who are homeless to include the chronically homeless and victims of domestic violence. This two year project was funded in 2018, it began in 2018 and continues until 2020.
	Target Date	6/30/2020
	Estimate the number and type of families that will benefit from the proposed activities	Steps to End Domestic Violence will serve 465 adults and 234 children over a 2 year period. Pathways Vermont will serve 90 homeless individuals over a 2 year period.
	Location Description	Steps assistance is offered at a confidentially located shelter and Pathways will assist clients throughout Burlington.
	Planned Activities	To provide shelter and case management services to persons experiencing homelessness.
2	Project Name	Preserving & Increasing Affordable Housing Opportunities
	Target Area	NEIGHBORHOOD REVITALIZATION STRATEGY AREA City-Wide
	Goals Supported	DH 1.1 Protect the Vulnerable - New Perm Supp Hous DH1.2 Protect the Vulnerable New Special Need Hsng DH 1.3 Create New Affordable Housing DH 1.4 Promote new homeownership buyer assist DH 2.1 Acquire/Rehab - Rental or Owner Units DH 2.2 Protect the Vulnerable - Lead Hazard
	Needs Addressed	AFH - Maintain or Preserve Affordable Housing AFH - Increase Affordable Housing Opportunities AFH -Housing Resources to LMI residents, homeowner
	Funding	CDBG: \$226,488 HOME: \$517,434

	Description	To assist agencies that provide development and stewardship of
	Description .	permanently affordable homes including to build and/renovate affordable housing. To maintain affordable housing by providing lead hazard mitigation, healthy home rehabilitation and emergency rehabilitation. To assist low and moderate income residents to become homeowners with non-CDBG funds.
	Target Date	6/30/2020
	Estimate the number and type of families	76 households at Laurentide (outcomes included in 2018 Action Plan) 70 households at Juniper Apts. (outcomes included in 2018 Action Plan)
	that will benefit from the proposed	5 homeowners through the HIP program
	activities	60 households through BRHIP
		58 households through the Lead program
	Location Description	Laurentide and Juniper Apts will be constructed on North Ave. Single family rehab and lead remediation projects will take place in the NRSA as a priority but may encompass other areas.
	Planned Activities	CHT as a CBDO will construct 76 new rental units with 68 restricted to serving LMI households.
		CEDO will administer the Housing Improvement Program for LMI owner occupied households needing emergency repair and assistance to remain safely in their homes, as well as complete lead remediation at 54 rental units and 4 homeowner units through the CEDO Lead Program.
		CHT will complete the rehabilitation of 60 scattered site affordable rental units.
		The Section 8 Homeownership Program and CHT's Shared Equity Program will provide direct assistance to 5 new homeowners.
		Cathedral Square will construct 70 new affordable rental units for seniors at Juniper Apts.
3	Project Name	Non-Homeless Housing Retention
	Target Area	City-Wide
	Goals Supported	DH 3.1 Protect the Vulnerable Hsng Retention Svcs SL 1.2 Provide Public Services
	Needs Addressed	AFH - Increase Affordable Housing Opportunities AFH -Housing Resources to LMI residents, homeowner Improve Public Facilities or Infrastructure

Description To as with a on he two y until. Target Date Estimate the number and type of families that will benefit from the proposed activities Location Description City - Planned Activities Home service while	sist programs that keep non-homeless people living independently dignity, respect and support services. A focus for the City remains elping seniors to maintain their housing independence safely. This year project was funded in 2018, it began in 2018 and will continue 2020.
Target Date Estimate the number and type of families that will benefit from the proposed activities Location Description Planned Activities With 6 on he two y until 2007 From 190 p from from the proposed activities Location Description City - Planned Activities	dignity, respect and support services. A focus for the City remains elping seniors to maintain their housing independence safely. This year project was funded in 2018, it began in 2018 and will continue
Estimate the number and type of families from that will benefit from the proposed activities Location Description City - Planned Activities Home service while	LUZU.
and type of families that will benefit from the proposed activities Location Description City - Planned Activities Home service while	/2020
Planned Activities Home service while	persons will be served by Homeshare Vermont over a 2 year period 2018 - 2020.
servic while	wide
4 Project Name Micro	eShare will provide a comprehensive screening and matching ce for 190 individuals who need help to stay in their homes safely providing affordable housing for individuals who need it.
	DEnterprise Assistance
Target Area NEIGI City-\	HBORHOOD REVITALIZATION STRATEGY AREA Wide
Goals Supported EO 1.	1 Support Microenterprises
Needs Addressed AFH -	Increase Employment/Economic Opportunities
Funding CDBG	S: \$40,000
incon busin busin in 202	e Microenterprise Assistance Programs assist low and moderate ne persons with starting, retaining and growing businesses with less and financial planning and provides workshop instruction and less planning models to LMI persons. Programs included in funding 19 include Financial Futures Micro Business Development Program CEDO's MicroEnterprise Program.
Target Date 6/30/	/2020
and type of families serve that will benefit from Altho	O Financial Futures Mirco Business DEvelopment Program will 100 LMI clients. Financial Futures Mirco Business DEvelopment Program will will be a subject to the subject of the subject to
Location Description Service busin	

	Planned Activities	Both programs will provide technical assistance, classes, and individual direction to small businesses or start-ups.
5	Project Name	Burlington's Sustainable Economic Development Program
	Target Area	City-Wide
	Goals Supported	EO 1.2 Retain/Create Jobs
	Needs Addressed	AFH - Increase Employment/Economic Opportunities
	Funding	:
	Description	To provide loans and technical assistance for area businesses for job creation/retention and business expansion.
	Target Date	6/30/2020
	Estimate the number and type of families that will benefit from the proposed activities	Although no additional CDBG funds were allocated this year, 2 jobs will be created or retained and 2 businesses will be expanded/assisted.
	Location Description	City-Wide
	Planned Activities	Provide technical assistance and/or business loans for job creation/retention for Burlington businesses.
6	Project Name	Neighborhood Development
	Target Area	NEIGHBORHOOD REVITALIZATION STRATEGY AREA
	Goals Supported	SL 1.3 Improve Public Facilities & Infrastructure
	Needs Addressed	Improve Public Facilities or Infrastructure
	Funding	CDBG: \$412,972
	Description	This project will develop and/or sustain public facilities in the NRSA including: St. Joseph's Community Center, with no new funding - accessibility improvements at the Food Shelf, as well as neighborhood revitalization efforts including infrastructure and public facility improvements in the NRSA, and the 1812 Burial Project. The City may also utilize program income for the acquisition or rehabilitation of a public facility for survivors of domestic violence.
	Target Date	6/30/2020

	Estimate the number and type of families	St. Joseph's renovation to O.N.E. Community Center will serve an area wide benefit.
	that will benefit from the proposed activities	Neighborhood revitilization efforts for the 1812 Memorial, and infrastructure and public facility improvements in the NRSA will have an area wide benefit.
		Although not funded this year - accessibility upgrades at the FoodShelf will benefit persons and families experiencing food insecurity.
	Location Description	NRSA
	Planned Activities	Public Facility renovation or aquisition in the NRSA and City-wide.
		The Neighborhood Revitilization Strategy project will support project management for infrastructure projects at the Waterfront and Downtown as well as the War of 1812 Memorial.
7	Project Name	Burlington Brownfields Program
	Target Area	NEIGHBORHOOD REVITALIZATION STRATEGY AREA
	Goals Supported	SL 1.4 Remediation of Brownfields
	Needs Addressed	Clean-up of Contaminated Sites
	Funding	CDBG: \$35,000
	Description	To assist with testing, remediation, and redevelopment of the City's Brownfields and potentially hazardous sites, focusing on affordable housing development, small/medium business growth, and green space.
	Target Date	6/30/2020
	Estimate the number and type of families that will benefit from the proposed activities	
	Location Description	
	Planned Activities	The Brownfields program is able to help move complex projects though the program activities of assessment, cleanup, and redevelopment through direct service to clients, while leveraging relationships forged with the regulatory and funding community.
8	Project Name	Public Service Economic Opportunity
	Target Area	NEIGHBORHOOD REVITALIZATION STRATEGY AREA

	Goals Supported	EO 1.4 Reduce Economic Barriers - Access Resources						
	Needs Addressed	AFH - Increase Employment/Economic Opportunities AFH - Increase Educational Opportunities Provide Public Services to At Risk Population						
	Funding	CDBG: \$34,464						
	Description	To provide services and/or training to enhance economic opportunities for LMI households. CDBG funds will invest in the Volunteer Income Tax Assistance Program as well as a job training program.						
	Target Date	6/30/2020						
	Estimate the number	600 LMI households will receive tax preparation assistance.						
	and type of families that will benefit from	20 persons will receive job training in construction.						
	the proposed activities							
	Location Description	NRSA						
	Planned Activities	Provide a job training program and income tax preparation assistance.						
9	Project Name	Childcare & Early Childhood Education						
	Target Area	NEIGHBORHOOD REVITALIZATION STRATEGY AREA						
	Goals Supported	EO 1.3 Reduce Economic Barriers - Early Childhood						
	Needs Addressed	AFH - Increase Educational Opportunities Provide Public Services to At Risk Population						
	Funding	CDBG: \$58,018						
	Description	Provide quality early childhood education to Burlington families.						
	Target Date	6/30/2021						
	Estimate the number and type of families that will benefit from the proposed activities	Through the ECHO Early Learning program 300 LMI students and childcare providers will receive quality early childhood education and/or training in early childhood education over a 2 year period. We expect 150 this year. Through Lund 35 students will receive quality early childhood education over a 2 year period. We expect 17 this year.						
	Location Description	ECHO - NRSA LUND - City Wide Annual Action Plan						

	Planned Activities	The lund early childhood program provides full day, year round care and education to children with the majority of those being high risk. ECHO Early Learning program provides education to both children and caregivers to ensure that children in a variety of care settings receive high quality education and are prepared for school.						
10	Project Name	Youth Services						
	Target Area	NEIGHBORHOOD REVITALIZATION STRATEGY AREA						
	Goals Supported	SL 1.2 Provide Public Services						
	Needs Addressed	Provide Public Services to At Risk Population						
	Funding	CDBG: \$25,000						
	Description	Provide safe educational opportunities for youth outside of school.						
	Target Date	6/30/2021						
	Estimate the number and type of families that will benefit from the proposed activities	36 students will receive safe educational youth programming over a 2 year period. We expect 18 this year.						
	Location Description	NRSA						
	Planned Activities	The Sara Holbrook Afterschool Program will provide enriching afterschool learning opportunties to LMI students over a 2 year period.						
11	Project Name	CDBG and HOME Administration						
	Target Area	NEIGHBORHOOD REVITALIZATION STRATEGY AREA City-Wide						
	Goals Supported	Planning and Administration						
	Needs Addressed	Planning and Administration						
	Funding	CDBG: \$156,643 HOME: \$42,710						
	Description	Administration funding for CDBG and HOME grants, AFH goals - Host two outreach events/education panels with landlords and/or realtors 2019-2020 and in subsequent years. Complete Citizen Engagement Handbook and share best practices for equitable engagement. Support work and participate in Fair Housing Group - ongoing						
	Target Date	6/30/2020						

Estimate the number and type of families that will benefit from the proposed activities	
Location Description	
Planned Activities	To support the capacity of the nonprofit institutional delivery structure in the City; pursue State and Federal resources in support of City initiatives; implement City planning efforts; administer community and economic development programs; and support fair housing efforts in the City.

AP-50 Geographic Distribution – 91.220(f)

Description of the geographic areas of the entitlement (including areas of low-income and minority concentration) where assistance will be directed

Approximately 74% of the City's CDBG resources are directed to activities that target the City's Neighborhood Revitalization Strategy Area.

As of the 2010 Census the Target Area contains a composite low/mod percentage of low- and moderate-income residents of 68.5%, down from 71% during the 2000 census. However, the poverty level data for the target area, using the 2012-16 American Community Survey shows that of the total population in the target area, 33.8% are living below poverty level. For children under 18, 21% are living below poverty level. For the adult category ages 18-64, 36.5% are living below poverty level. For the category of seniors over the age of 65, 18.9% of the population is living below poverty level. The highest concentration of households living below poverty level exists in census tract 5 where more than half the population is living below poverty level.

Geographic Distribution

Target Area	Percentage of Funds			
NEIGHBORHOOD REVITALIZATION STRATEGY AREA	74			
City-Wide	26			

Table 8 - Geographic Distribution

Rationale for the priorities for allocating investments geographically

The rationale for allocating investments into the NRSA is based on the levels of distress and high incidence of households living below poverty level in those census tracts. According to the Needs Assessment in the Consolidated Plan, there is a disproportionate need existing among several minority groups, and specific census tracts housed more minorities than others. Special needs housing resources appear concentrated in the New North End as a "Naturally Occurring Retirement Community." However, CDBG and HOME resources may be directed outside of the target areas based on individual household needs and on the City's desire to continue to have affordable housing, economic opportunity and a suitable living environment available to low- and moderate-income residents throughout the City.

Discussion

Estimates of the number of low/moderate income individuals by block group based on the 2011 - 2015 American Community Survey is displayed as an appendix. HUD has directed CDBG recipients to use this data to identify areas with over 51% low and moderate income persons.

Please note that Census Tract 7 has been renamed as Census Tract 39 in the 2010 Census; additionally, Block Group was added, comprising roughly the University of Vermont bordered by Main St., East Ave.,

Champlain Ave., and University Place.

The most significant reductions in low and moderate income populations occur in Census Tracts 39 and 10. Census Tract 39, Block Group 3, saw a significant reduction in the percentage of low/moderate income residents, dropping from 100% to 66.67%, the widest decreasing percentage margin across all tracts. Census Tract 10, Block Group 1, also saw a notable decline in low/moderate income residents, from 77.37% to 58.47%. A considerable reduction in low/moderate income residents also took place in Census Tract 3, Block 2; 62.15% of residents are low/moderate income compared to 77.74% in the 2010 census.

However, some neighborhoods, particularly Census Tracts 2 and 5, have seen a moderate surge in low/moderate income population counts. Census Tract 2, Block Group 1, has experienced a 12.21% increase in low/moderate income residents, and Block Group 4 has increased 12.70%. Census Tract 5, Block Group 3 has seen an increase in low/moderate income persons from 81.3% to 88.24% - the highest percentage in Chittenden County. Overall, the citywide percentage of low/moderate income residents remained the same at 59.7%, suggesting a notable disparity in income demographics and income progress in different regions of the city in recent years, particularly among tracts identified as Neighborhood Revitalization Strategy Areas.

Affordable Housing

AP-55 Affordable Housing – 91.220(g)

Introduction

Housing is the essence of Burlington's neighborhoods. Support for affordable housing allows elders to remain in the homes and neighborhoods they know. Homebuyer purchase and rehabilitation programs allow the next generation of residents to own and modernize older homes.

Affordable housing is a balance to economic development. In boom times, affordable housing ensures that there is housing for workers and that rising prices do not displace residents. In a troubled economy, affordable housing development is an economic engine and its subsidies ensure that low-income residents are not made homeless. Finally, the use of affordable housing to redevelop distressed neighborhoods prevents the loss of value of the surrounding properties and encourages long-term investment by other property owners.

This section of the Action Plan specifies the goals for the number of homeless, non-homeless, and special needs households to be provided affordable housing within the program year.

Discussion

All the citizens of Burlington have the right to live and raise their families in homes that are safe and sound, at a cost that allows them to afford the other necessities of life. The free market for housing is often not a fair market for low-income residents, including the elderly and disabled, as well as many workers whose wages have not kept up with housing costs. Without rehabilitation and/or general housing assistance, housing conditions will deteriorate or become expensive to maintain and push people from their homes and leave others with no homes at all.

planBTV, a product of the HUD Sustainable Communities Initiative Planning Grant, emphasizes ways to promote/improve mixed use and quality urban design, affordable and workforce housing and especially housing for the downtown. In addition, the City also participated in the regional HUD Sustainable Communities grant, the ECOS Plan, to integrate housing, land use, economic and workforce development, transportation and infrastructure investments. Ensuring the availability of a continuum of

housing, for all residents of Burlington, continues to be a top priority for the City.

In the Mayor's and City Council's Housing Action Plan (HAP), 22 initiatives were outlined to decrease the cost of housing, increase the supply of housing and ensure Burlington is more affordable, inclusive, livable, walkable, sustainable, and vibrant for all its residents. The first section of the Plan focused on addressing some regulatory barriers that have limited Burlington's ability to create new subsidized and non-subsidized housing options over the last 15 years. In the second section, the HAP focused on using existing municipal tools strategically and expanding public resources to develop perpetually affordable low-income housing, promote the value of inclusion described in the City's inclusionary zoning ordinance, and better support those not eligible for subsidy but unable to compete within Burlington's housing market. The final three categories of the HAP, while in important ways related to the fundamental challenge in Burlington, a lack of housing stock, focused on continuing community challenges that extend beyond questions of supply and demand.

Since the passage of Burlington's HAP in October 2015, the City has made substantial progress. Specifically, for a fourth consecutive year, the Burlington Housing Trust Fund was funded at almost twice its historic level, provided additional support for the preservation of affordable housing for residents of the North Avenue Cooperative to improve their homes, and for the first time the City has completed its first year monitoring the permanent affordability of units created by the Inclusionary Zoning Ordinance. Additionally, in November 2017, the City adopted planBTV: Downtown Code, the new downtown formbased aimed at reducing uncertainty of development permits and encouraging new housing investment. Progress continued too, between the City and its partners - the University of Vermont and Champlain College - in the pursuit of strategies for housing college students to improve the quality of life in near-institution neighborhoods and reduce pressure on rents. To this end, in the last two years, these institutions have each built new on campus housing for about 300 students, with one new residential building opening in the fall of 2018.

AFH Goals - With CDBG, HOME, and City Housing Trust Funds, the City will invest in affordable housing goals to increase the number of affordable units at Laurentide and Juniper apartments. The City will also assist with the repair or rehabilitation of at least 5 owner-occupied homes. The City plans to complete a review of the IZ ordinance and recommended changes as well as partner with CHT to encourage first time homeownership of LMI households. Between 2019-2020 there will be 55 new IZ units at BTC and continued preservation work at North Ave Co-op.

AP-60 Public Housing – 91.220(h)

Introduction

The Burlington Housing Authority completed the conversion of its public housing units to the Section 8 Project-Based Voucher Program through the HUD Rental Assistance Demonstration (RAD) program. Our jurisdiction no longer has any public housing units.

Actions planned during the next year to address the needs to public housing

Our jurisdiction no longer has any public housing units.

Actions to encourage public housing residents to become more involved in management and participate in homeownership

BHA has formed a Resident Advisory Board (RAB) with representatives from the Section 8 program. The RAB meets periodically to provide input on BHA's Plans and Policies. BHA will provide continuing financial and staff support to any active resident association in its properties. One BHA program participant serves on the BHA Board of Commissioners.

BHA supports the Section 8 Homeownership Program.

BHA endeavors to provide a good living environment in its affordable housing developments through effective screening and strict lease enforcement. In addition to the Family Self-Sufficiency program, the Burlington Housing Authority supports programs such as the DREAM mentoring program and the Summer Lunch program. BHA has also initiated a Housing Retention program to work with residents who are at risk of losing their housing.

If the PHA is designated as troubled, describe the manner in which financial assistance will be provided or other assistance

The Burlington Housing Authority is not designated as troubled.

Discussion

The City will work with BHA to increase funding for resident service programs for its program participants, including the Family Self-Sufficiency Program, youth mentoring, homeownership, homelessness prevention, independent living and service-enriched housing.

BHA operates a very successful Section 8 Housing Choice Voucher Homeownership Option Program. Section 8 program participants are eligible and are encouraged to participate in this program. BHA's Section 8 Mortgage Assistance Program has been in operation since 1999 with over 100 households successfully transitioning from renting to homeownership. The City supports the implementation and

continued availability of BHA's Section 8 Homeownership Option Program.

The Burlington Housing Authority's Family Self-Sufficiency Program moves families toward economic self-sufficiency through access to career counseling, job training, child care and other services, and through escrow accounts with funds made available to participants at the end of the enrollment period. The City supports BHA's Family Self-Sufficiency Program.

AP-65 Homeless and Other Special Needs Activities – 91.220(i) Introduction

In this section of the Plan, the City addresses the one year goals and specific activities planned this program year to carry out the homeless strategy outlined in the Strategic Plan for the City's Five Year Consolidated Plan. Activities that will address outreach, emergency shelter, transitional housing, homeless prevention, housing placement, supportive housing and independent living are listed below and under the project section.

The Continuum of Care coordinates the implementation of a housing and service system, from outreach to housing to services, to meet the goal of keeping homelessness rare and brief in our community. Street outreach and outreach caseworkers serve to reach the chronically homeless, identify services and housing needed. Vermont 211, daytime shelter and meals served at both the Foodshelf and the Salvation Army provide points of contact for the homeless and referrals to services. Housing providers work to rapidly re-house and stabilize, especially using the Housing First model, for the chronically homeless. Supportive service providers add case management and assess needs for services. The Continuum as a whole has implemented a coordinated entry system and standardized assessment to enhance the current service delivery system.

The City serves as the Collaborative Applicant for the Chittenden County Homeless Alliance (CoC) and supports its applications for HUD and other funding to address both chronic and non-chronic homelessness. As part of the HUD Continuum of Care, the City and its Continuum partners have identified the need to better understand and improve performance measurements for participating agencies. The CoC implemented the Coordinated Entry System, has completed a review and reorganization of its governance structure to become Hearth Act compliant, and has implemented with the Balance of State a joint HMIS system resulting in increased HMIS participation.

In 2014 several agencies partnered together to implement a 100,000 Homes Registry Week for the Greater Burlington Area. With the assistance of over 60 volunteers 205 homeless individuals were surveyed using the Vulnerability Index and Service Prioritization Decision Assistance Tool. This tool allowed participants to assess the mortality risk for those homeless in the City. Thirty percent of those surveyed scored at a high risk or chronic homeless. As a result of this effort and a continued use of the VISPDAT, coordinated entry, prioritization for those most in need on our community wait list, Chittenden saw a dramatic decrease in the number of chronic homeless during the last four years PIT count. Last year, the Alliance contracted with Community Solutions to conduct an Action Lab, and with technical assistance Chittenden successfully implemented an active Master List of homeless adults.

Describe the jurisdictions one-year goals and actions for reducing and ending homelessness including

Reaching out to homeless persons (especially unsheltered persons) and assessing their

individual needs

The Chittenden County Homeless Alliance (CCHA) serves the homeless in the Greater Burlington metropolitan area and direct services are delivered through a consortium of nonprofit organizations, faith-based organizations, housing developers, government agencies, and the Burlington Housing Authority.

CCHA utilizes several outreach procedures to engage homeless individuals and families. These include services and outreach from the local food shelf, daytime drop-in shelter, and Salvation Army. A SAMHSA funded PATH grant funds outreach work in our community for two outreach positions to find and connect with the homeless who are mentally ill and difficult to engage, offering persons who are experiencing homelessness community-based services. A street outreach team, funded by our Police Department, Marketplace, City and local businesses, provides outreach to individuals, families with children, and youth sleeping on the streets in our downtown area. An Adult Local Interagency Team helps to identify unsheltered persons and provide consultation and expertise to help resolve difficult situations involving chronically homeless persons with multiple physical or emotional issues in securing and utilizing services. The goal of the team is to help keep these clients within the community and out of the correctional system, hospital, or residential services, while helping them get the support and services they need to be safe and successful.

These teams identify individuals and families who are homeless and connect them with our Coordinated Entry System. Coordinated Entry is a system to streamline access to housing supports and resources in Chittenden County. The system was developed to assess and match homeless households for eligible services based on vulnerability, sustainability, and length of homelessness through a standardized, scored assessment. Each eligible household will be assigned a housing case manager and added to a master list of homeless households which is reviewed on a weekly basis by coordinated entry partners for appropriate housing opportunities.

Some of the goals for outreach this year include the following which are funded by a myriad of resources:

With CDBG funding from 2018, supportive housing services will continue to assist 60 chronically homeless individuals in the area with Pathways Vermont.

The SAMSHA funded outreach will also use the joint HMIS for input and tracking and refer clients to the Coordinated Entry System.

With CDBG funds from 2017, renovations to improve and expand the space at the Chittenden Emergency Foodshelf will go forward.

The Community Health Center of Burlington will continue to operate a Warming Shelter and with ESG/HOP funds maintain a coordinator to work with homeless (unsheltered) clients year round to

ensure on-going case management and connection to services and housing.

The Consolidated Plan supports outreach and homeless shelter services. New housing programs and applications for new housing are built on a Housing First model.

Addressing the emergency shelter and transitional housing needs of homeless persons

There are two emergency shelters serving single adults including veterans: COTS Waystation and ANEW Place. COTS operates the Firehouse and Main Street Family Shelters for households with children. COTS Daystation is a drop-in center for homeless adults and families. The confidential shelter operated by STEPS To End Domestic Violence serves homeless women and children fleeing domestic violence. Spectrum Youth and Family Services operates a shelter for homeless youth. Each shelter offers case management and housing search assistance to help participants move out of shelter into transitional or permanent housing, with necessary follow-up support for maintaining housing. It remains a goal of the Jurisdiction and the Continuum to increase the actual number of permanent housing and permanent supportive housing options, so that participants will have opportunities to quickly transition out of the emergency shelters. With 2018 CDBG funding, the following goal will be achieved: over 350 households, including adults and children fleeing domestic violence, will receive shelter and services through STEPS in the next year.

With local, state and other federal funding, two emergency family shelters will house up to 60 individuals through COTS. COTS will also serve 16 Veterans in transitional housing at Canal Street. Spectrum will house up to 8 youth in their emergency shelter and 8 in their Pearl Street SRO transitional housing. Single adults will have access to 56 emergency housing beds at Waystation and Anew Place and 11 individuals or family members will have access to emergency housing at COTS' Smith House. The City and the State are committed to maintaining a seasonal low-barrier shelter during the winter and spring which is operated by Community Health Centers of Burlington.

ESG funding is used for emergency shelter operations and case management, Rapid Re-housing Rental Assistance, and HMIS. In the current ESG program year, 64% of HUD ESG funds were allocated to emergency shelter, 24% to HMIS and 12% to Rapid Re-Housing.

In addition to these programs, the State of Vermont serves the homeless who qualify with an Emergency Services Motel Voucher program with cold weather exemptions available to those in need when temperatures drop below freezing. Harbor Place, a former Econo-Lodge in Shelburne, provides up to 55 beds of temporary housing. Units include single rooms with refrigerators and microwaves and one- and two-room kitchenette units. Homeless guests include DV victims, those with severe mental illness, as well as the general homeless population. Onsite service providers include CVOEO, Safe Harbor (which includes some medical care onsite), STEPS, Howard, and Reach-Up. Case managers are available 40 hours/week. There is a property manager onsite at night as well as during the day and on weekends.

Transitional Housing is provided by several member agencies of the Continuum. COTS provides

Annual Action Plan

transitional housing to homeless individuals and families. The Howard Center's Transitional Housing Program provides housing for 6 homeless persons with mental illnesses. Spectrum provides transitional housing for youth in the community. STEPS delivers transitional housing options for victims of domestic violence. Transitional housing is available for women exiting corrections. Veterans have transitional housing opportunities in nearby Winooski.

Helping homeless persons (especially chronically homeless individuals and families, families with children, veterans and their families, and unaccompanied youth) make the transition to permanent housing and independent living, including shortening the period of time that individuals and families experience homelessness, facilitating access for homeless individuals and families to affordable housing units, and preventing individuals and families who were recently homeless from becoming homeless again

The City of Burlington is committed to the retention of affordable housing units with expiring tax credits and commits local, state and federal resources to this goal. Keeping the inventory of affordable units as well as increasing the number of affordable housing units are key to helping our most vulnerable residents remain housed.

The Continuum and its partners are committed to transitioning homeless persons into permanent housing and have implemented the coordinated entry system and a standard assessment tool to facilitate this goal. Additionally, the Homeless Management Information System (HMIS) is used to create a Community Master List of persons experiencing homelessness prioritized by vulnerability. The CES and CoC-funded PSH projects and agencies utilize the Housing First model and rapidly re-house chronic homeless with a high success in clients who maintain their housing. Over the past 4 years, VT-501 CoC has experienced a 65% drop in chronic homelessness and hopes to eliminate chronic homelessness for adults and veterans during this 5-year Consolidated Plan.

Burlington agencies utilize a range of housing retention programs to assist at risk households in maintaining their housing. These services include wrap-around support services, a hoarding task force, landlord advocacy, and a Risk Guarantee Fund used to mitigate risks on the most hard to house persons. Our local Continuum continues to advocate for increased state resources such as the Rental Subsidy Program and the Mental Health Subsidy Program that can be used to help keep at-risk families housed.

Community-based organizations provide job training and placement, substance abuse counseling and referrals for treatment, medical and dental care, legal advocacy and representation, mental health counseling and residential treatment programs, child care, housing search assistance and security deposit assistance to help homeless families transition to permanent housing and independent living.

The CoC partners with local, state, and federal organizations and landlords to combat homelessness among veterans. Previously unidentified veterans were enrolled in VA care and many are housed through VA housing programs. Canal Street in Winooski houses 16 veterans in transitional housing and

veterans have priority status for 12 permanent housing units at the same location. Thirty-seven VASH vouchers are administered in Chittenden County. Outreach has increased to local veterans at our shelters due to a local VA case manager who serves on the CoC steering committee. The Housing First approach is used within HUD VASH. Also, housing retention and rapid re-housing with low-income veteran families is addressed with two Supportive Services for Veteran Families grants. The VA maintains a state-wide by name list and reviews cases on a monthly basis.

Helping low-income individuals and families avoid becoming homeless, especially extremely low-income individuals and families and those who are: being discharged from publicly funded institutions and systems of care (such as health care facilities, mental health facilities, foster care and other youth facilities, and corrections programs and institutions); or, receiving assistance from public or private agencies that address housing, health, social services, employment, education, or youth needs.

Several agencies administer prevention services including home heating fuel aid, transportation, housing navigation, tenants' rights advocacy, and legal assistance. The Housing Opportunity Program (funded by the State of Vermont and administered at local agencies), also provides case management, short term rental subsidies, and back rent, along with case management for low income individuals and families at risk of losing their housing.

Youth exiting foster care in Vermont have two primary supports that protect them from being discharged into homelessness as they exit legal custody at age 18: the Youth Development Program funded with federal Chafee Foster Care Independence Program and state funds & Act 74 Youth in Transition Extended Care Program. These programs are in addition to the programming run directly by the VT AHS-Dept. of Children & Families Services. In this program, a number of youth formerly in foster care are supported with case management and connected to long-term rental assistance with local Housing Authorities, including a VT State Housing Authority Sect. 8 HCV waitlist preference for youth aging out of foster care as part of the HUD Family Unification/Youth-in-Transition Programs. Some live on campus at area colleges to pursue education. The College of St. Joseph in Vermont specifically helps foster youth transition to college by providing year-round housing and support services, and the Adult Living Program provides a stipend for households willing to host an 18 to 22 year old leaving foster care.

Hospital patients are routinely discharged to their previous residence, a nursing home, or medical respite beds. McKinney Vento funded programs are used as needed and include emergency shelters and some transitional/permanent housing programs when appropriate. In addition, the UVM Medical Center has invested significant funds in providing respite beds at Harbor Place (temporary housing for the homeless) which has had successful outcomes for clients. UVMMC and Champlain Housing Trust are partners in repurposing the BelAire, a local motel, for medical respite and permanent housing.

Persons discharged from a mental health treatment or community bed receive state-funded assistance through the VT Dept. of Mental Health Subsidy & Care Program, VT DMH Housing Contingency Fund and

the VT DMH Housing Recovery Fund. In addition, state agencies collaborate with the Burlington Housing Authority, and other affordable housing agencies to utilize Section 8 Housing Choice Voucher Programs for tenant-based and project-based rental assistance units funded by the Low-Income Housing Tax Credit Program. Patients are routinely discharged to Howard Center transitional or step-down programs such as Second Spring, Meadowview, Next Door Program, and 72 North Winooski group home which are not McKinney Vento funded programs. Some persons leaving corrections can go to their previous residence, a transitional housing program for offenders, or to live with family. Northern Lights is an 11-bed supportive home for women returning from prison. The women's rent is subsidized while in the house (if they qualify), and upon successful completion of the program, they are given a Burlington Housing Authority (BHA) Section 8 housing choice voucher to take into the community. Dismas House serves 10 residents. Phoenix House RISE houses men out of prison and in early recovery from substance abuse for 3 to 24 months.

Discussion

Veterans and their families have both transitional and permanent housing options and services available to them along with specialized outreach, assessment and additional services to meet their unique needs. The National Hotline refers calls directly to the area case manager; VASH vouchers are administered locally and through new grant programs, and a Housing First model will be implemented for any chronically homeless veterans.

Unaccompanied youth have emergency shelter, transitional and permanent housing options available to them along with specialized outreach and services to assist them in learning to live independently, set goals and complete their education.

Frail elderly and those with special needs are served through Cathedral Square and Ethan Allen Residence where 72 Burlington seniors will receive Level Three care. Through the Homeshare program, over 50 elderly and/or disabled will be able to remain safe in their homes with 2018 CDBG funds.

Service-enriched housing needs for the population with severe mental illness range from affordable, independent apartments with support services provided by visiting mental health workers to 24-hour supervised "group home" settings. There is a need for additional supportive housing at all levels for those living with severe mental illness.

According to a national Survey on Drug Use and Health prepared by the U.S. Substance Abuse and Mental Health Services Administration (SAMSHA) 2012-14, an estimated 2.95% of the Champlain Valley's population, ages 12 and older need treatment for an illicit substance abuse problem. Residents would also require affordable, appropriate, alcohol-free and drug-free housing with a range of management and supportive services, from a high level of on-site management (for treatment and early recovery) to self-management in housing such as Oxford Houses to self-management in an at-home

setting.

Nineteen individuals are served with HOPWA through three member agencies of the CoC - Vermont Cares, Champlain Housing Trust and the Burlington Housing Authority.

All these projects and activities will be undertaken during this next year to address the housing and supportive services needs for persons with special needs.

AP-75 Barriers to affordable housing – 91.220(j)

Introduction:

The City has addressed the barriers to affordable housing under the Market Analysis and Strategic Plan sections of the Consolidated Plan. There is a limited supply of housing units at all levels of the market and a low vacancy rate exacerbates the issue. In addition, our extensive student population creates a significant impact on Burlington's housing market. Over the years, many traditional single family homes have been converted to student housing to accommodate the market, creating both an impact on the cost of housing and the change in neighborhoods. Burlington has a significantly higher percentage of renters and the cost of rent is increasing at a higher rate. Not only is the cost of housing high and the availability low, but the condition of the City's housing is noted as the 7th oldest housing stock in the nation. Public policies that are controlled at the local level which impact the cost of housing include policies on historic preservation and lead safe paint practices. These homes need energy efficient upgrades, lead-based paint hazard reduction, and other rehabilitation to make them safe, affordable and sustainable over the long term. The cost of housing is also impacted by accessibility and fire safety public policies. In conjunction with planBTV and the Housing Action Plan, these concerns will be examined in order to facilitate infill development and diversified housing options in the City and especially in the downtown area.

Actions it planned to remove or ameliorate the negative effects of public policies that serve as barriers to affordable housing such as land use controls, tax policies affecting land, zoning ordinances, building codes, fees and charges, growth limitations, and policies affecting the return on residential investment

In the Mayor's and City Council's Housing Action Plan, 22 initiatives were outlined to decrease the cost of housing, increase the supply of housing and ensure Burlington is more affordable, inclusive, livable, walkable, sustainable, and vibrant for all its residents. The first section of the Plan focused on addressing some of the regulatory barriers that have limited Burlington's ability to create new subsidized and non-subsidized housing options over the last 15 years. In the second section, the Housing Action Plan focused on using existing municipal tools strategically and expanding public resources to develop perpetually affordable low-income housing, promote the value of inclusion described in the City's inclusionary zoning ordinance, and better support those not eligible for subsidy but unable to compete within Burlington's housing market. The final three categories of the Plan, while related to the fundamental challenge in Burlington – a lack of housing stock – focused on continuing community challenges that extend beyond questions of supply and demand.

The City of Burlington has long prioritized creating affordable housing for low- and moderate-income residents throughout the City while still addressing affordability concerns among other socioeconomic demographics. Additionally, the City continues to develop housing solutions and policies to combat its notably low vacancy rate and ensure quality housing and conditions for tenants, landlords, and

homeowners.

Since the passage of Burlington's Housing Action Plan in October 2015, the City has made progress in implementing specific proposals, For a fourth year, the Burlington Housing Trust Fund is being funded at almost twice its historic level, ongoing support has been provided to residents of the North Avenue Cooperative (formerly Farrington's Mobile Home Park) to improve their homes, and the City has completed its first year monitoring the permanent affordability of units created by the Inclusionary Zoning Ordinance. Additionally, in November 2017, the City adopted planBTV: Downtown Code, the new downtown form-based aimed at reducing uncertainty of development permits and encouraging new housing investment. Progress continued too, between the City and its partners - the University of Vermont and Champlain College - in the pursuit of strategies for housing college students to improve the quality of life in near-institution neighborhoods and reduce pressure on rents. To this end, in the last two years, these institutions have each built new on campus housing for about 300 students, with one new residential building opening in the fall of 2018..

Discussion:

The City continues to extensively review barriers to housing affordability and the creation of both affordable and market rate housing, exploring all aspects of the development review process, zoning application fees, and inclusionary housing requirements with an emphasis on addressing challenges most often raised by developers.

To this end, in November 2017, the City adopted planBTV: Downtown Code (form-based code), intended to foster more predictable built results, regulating all development in the Downtown and Waterfront area. The City has also undertaken a thorough evaluation of its Inclusionary Zoning ordinance and a working task force has reviewed the recommendations from the consultant. Based on this work, in December 2018 the City Council directed the Planning Commission to revise the Inclusionary Zoning Ordinance.

The City also reviews parking requirements, including limitations on height, maximum lot coverage and density, and additional municipal practices and policies. Following passage of the Downtown Parking & Transportation Management Plan in December 2015, the City has taken several steps aimed at creating a rational parking system, as current regulations do not allow existing or new parking to be built and utilized efficiently. Additionally, unnecessary on-site minimum parking requirements increase the cost of housing. To date, among the measures undertaken are: updates to the Residential Permit Parking (RPP) program, including capping the number of permits per dwelling unit; investments of about \$9 million in three City-owned garages; the placement of smart meters which has seen a 100% increase in parking revenue in the downtown core and the "opening up" of privately owned parking assets to the public to increase the amount of parking available during peak times. Finally, the City will continue to work with the Vermont Legislature to ensure fair property tax policy for deed-restricted, perpetually-affordable owner-occupied homes. There are over 200 such homes in Burlington and the City will continue to advocate for taxation based on the restricted value of the subjected homes.

AP-85 Other Actions – 91.220(k)

Introduction:

The City anticipates that 96% of its CDBG resources this year will be spent to benefit low- and moderate-income residents. The City will continue its commitment to the preservation of affordable housing units and actions that will foster and maintain affordable housing in Burlington. In addition, the City, through the Community and Economic Development Office, will diligently work to reduce lead-based paint hazards in the homes of local residents.

The activities listed in this Action Plan work to reduce the number of households in poverty; and with enhanced coordination with nonprofit partners, services will have a greater impact on this goal.

Actions planned to address obstacles to meeting underserved needs

As identified in the Consolidated Plan, the principal obstacle to meeting underserved needs is insufficient resources. The City will continue to grow the grand list, pursue additional federal, state and private resources, but does not expect to overcome the obstacle of shrinking public resources. The City will also continue to work with partners to examine obstacles such as benefits cliffs and to advocate for appropriate policy changes. In addition, the City will encourage local agencies to explore ways to deliver services in a more cost-effective and efficient manner, prioritize resources to serve the most in need, as well as cooperate between agencies.

For more than a decade, the network of community-based services that support the social, educational, physical, mental and financial well-being of families and individuals in Vermont has been under financial pressure. Funding has been eroding or stagnant while the number of families and individuals needing services has increased, and in many cases, their needs have become more acute and complex. Many service providers alike have had to reduce capacity to operate within their budgets as available state and federal resources have not kept pace with need.

In response to these conditions, service providers also have increased their efforts to find economies of scale, evaluated the effectiveness and appropriateness of the services they provide, experimented with innovation, trimmed the frequency and intensity of services, and sought funding from foundations and other philanthropic sources.

During the past year, the collaboration of funders that formed to explore how they might better leverage opportunities and challenges to create greater impact through collaborative investment, focused their efforts in two areas:

- What are the most appropriate and constructive ways for funders to work in and with communities to solve complex problems?
- Are there ways to share information or tools that could be developed to insure that the

combined, individual activities of partners, adequately address needs in a mutually reinforcing manner?

The group chose to approach this work by focusing in an area of shared priority – homelessness. The group has completed a survey of grantees exploring the possibility of a common application and has provided funds to the Chittenden County Homeless Alliance to evaluate it's coordinated entry system and incorporate a feedback loop for consumers.

Actions planned to foster and maintain affordable housing

During the next program year, the City will continue to implement its Inclusionary Zoning and Housing Preservation and Replacement ordinances and also consider appropriate revisions to those ordinances; to provide CDBG and HOME funding to nonprofit housing developers to develop, renovate and preserve affordable housing; to pilot a program to create new housing while helping households age in place through the creation of accessory dwelling units in existing single family homes; and to support the facilitation of the transfer of ownership of housing with expiring subsidies from the private sector to nonprofit ownership, thus assuring their perpetual use as affordable housing. The City will explore Housing Action Plan strategies to expand accessibility and universal design along with other creative solutions to provide housing for our increasing aging population. In addition, the Plan suggests strategies to increase student housing thereby releasing units to low/moderate and market rate renters. The City will look for ways to increase homeownership opportunities per the Assessment of Fair Housing and partner with local agencies to explore a coordination of housing retention efforts. The City understands that the need for affordable housing is a regional issue not limited to Burlington. Further, Burlington recognizes that it cannot solve its affordable housing issues on its own. For that reason, in 2016 the City supported the Building Homes Together Coalition to increase the production of housing and setting a target of 3,500 new homes created over the next five years. In addition, the City has supported infill and redevelopment of underutilized city surface parking lot sites to add to the affordable housing stock.

Actions planned to reduce lead-based paint hazards

In January 2018, the City of Burlington received a \$2,500,000.00 Lead-Based Paint Hazard Control grant from the Department of Housing and Urban Development and a \$400,000.00 Healthy Homes grant to complete work on 163 housing units by January 2021. These funds are administered through the Community and Economic Development Office by the Burlington Lead Program to reduce lead-based paint hazards and healthy homes hazards in eligible units to eliminate childhood lead poisoning and make homes healthier to live in. From July 1, 2019 – June 30, 2020, the Burlington Lead Program plans to evaluate 84 units for lead-based paint and other health hazards, reduce lead-based paint hazards in at least 60 housing units and reduce other health hazards in 52 housing units, conduct 60 community

outreach and education events, and provide lead-safety training to at least 200 individuals.

Actions planned to reduce the number of poverty-level families

All of the activities funded through the City's CDBG and HOME programs are ultimately directed at reducing the number of people living in poverty, providing for basic needs, or preventing individual/family poverty in Burlington.

To provide for basic needs, the City will continue to manage the project which is expanding the Chittenden County Foodshelf's facility to provide food and meals for those most vulnerable. To move individuals/families out of poverty, CDBG funds will invest in early childhood programs at Lund, and ECHO, and youth services at Sara Holbrook. These programs will provide a quality foundation to ensure educational success for children as well as giving parents the opportunity for employment. Additionally, CDBG funds will support the Volunteer Income Tax Assistance program as well as a job training program.

To prevent poverty, the City will continue to invest in the preservation and construction of affordable housing with Champlain Housing Trust's Laurentide and BRHIP projects as well as CEDO's Housing Improvement Project and Burlington Lead Program. In addition, the City will continue to enforce its Inclusionary Zoning and Livable Wage ordinances.

With CDBG investments, Champlain Housing Trust will renovate St. Joseph's School into a vibrant community center. Serving the City's lowest income and most diverse neighborhood, this community center will build a strong sense of community, reaching hundreds of families with services and activities to move them out of poverty as well as prevent poverty.

If funded, CEDO's AmeriCorps program will seek to close opportunity gaps in education and career access by supporting youth and families in programming to improve academic engagement and STEM awareness. AmeriCorps members support educational opportunity for youth of color and other underserved populations through training and mentoring to decrease barriers to success in STEM education and employment, providing innovative responses to pressing community problems, and greater access to services for low income, minority, and other underserved populations. In addition, the City will continue to support the Community Justice Center and its anti-poverty programs in the areas of community and restorative justice.

The City continues to provide support on a variety of development projects that contribute to economic growth and help to grow the grand list and increase revenues. Development projects include the Lake Champlain Community Sailing Center (CSC) which opened its doors in mid-2017; redevelopment of CityPlace Burlington (formerly Burlington Town Center), a major innovative public-private partnership

Annual Action Plan

which is anticipated to resume construction in June 2019; Cambrian Rise, a 770 mixed-income residential unit development, including 125 affordable housing units on the edge of the Old North End in Burlington; street renovations downtown, following the adoption of a set of Great Street standards for rebuilding downtown public streets and a new Harbor Marina set to open in summer 2019. Across these development projects, hundreds of construction and other permanent jobs will be created, leading to increasing employment, higher growth, and poverty reduction. Further, with CDBG funds, the City continues to provide technical assistance and small grants to current and potential entrepreneurs, including to women, minorities and low-to moderate-income individuals aimed at creating jobs and fostering growth and development in the City.

Actions planned to develop institutional structure

A definite challenge for the Community & Economic Development Office will be to effectively adapt its institutional structure to meet the changing needs of a challenging fiscal environment. In a time of significant budget reduction and the possibility of program elimination, the Office will need to find ways to implement, oversee and monitor programming more efficiently and more effectively to meet increasing demands for services and funding with considerably fewer resources.

The Collective Impact, a multi-stakeholder group initially organized by the United Way, continues to build institutional structure around results based accountability and collaborative problem solving including a funding collaborative partnership.

The Chittenden County Homeless Alliance, through its governance reorganization and common agenda plans to use administrative backbone support to increase institutional capacity within their collaborative structure.

The City launched its My Brother's Keeper (MBK) Initiative in May of 2016. MBK nationally seeks to address opportunity gaps facing youth, particularly boys and young men of color. CEDO and the AmeriCorps team coordinate to provide pathways to college, career, and employment programming for targeted youth. CEDO's programs work with partners to offer information and opportunities for jobs and internships, supports for college access, and to raise awareness of STEM career and study opportunities.

CEDO is building on partnerships to develop MBK programming and opportunities for youth to include a County Youth Leadership Conference, a Pathways for Youth Job Fair, Pathways to College Conference and two week Pathways to Summer Jobs and Internships Study Program with Burlington High School. CEDO is developing the City internship program to offer entry level MBK Internships, supporting access for underserved youth.

Actions planned to enhance coordination between public and private housing and social service agencies

In order to enhance coordination between public and private housing and social service agencies,
Annual Action Plan

2019

several community-wide initiatives are utilizing collective impact principles. These initiatives are deciding on a common agenda to keep all the various organizations moving toward the same goal. Agencies agree on common progress measures and use a data-driven approach to review outcomes. Rather than working in silos or duplicating activities, the organizations leverage mutually reinforcing activities to move toward the progress envisioned. With clear and frequent communication and one specific organization taking on the role to manage the collaboration, these initiatives are enhancing coordination and cooperation. One specific example of this is the work of the Chittenden County Homeless Alliance. The Community & Economic Development Office coordinates with the Chittenden County Homeless Alliance, Continuum of Care to address homelessness (including for-profit and nonprofit housing entities and service providers). CCHA has a common agenda and performance measures. Coordinated entry for permanent housing meets and refers clients for housing and services. The current Housing Resource Team continues to work collaboratively through public, private housing and social service agencies. In another example, a group of agencies including United Way of Northwest Vermont and the City of Burlington via Burlington Police Department, the Agency of Human Services and the University of Vermont Medical Center, Vermont Department of Health, and others are part of a collective impact project regarding the burgeoning opioid addiction crisis impacting our area.

Program Specific Requirements

AP-90 Program Specific Requirements – 91.220(I)(1,2,4)

Introduction:

In this section, the City addresses the program-specific requirements for the Annual Action Plan. The two specific programs addressed in this section are CDBG and HOME.

Community Development Block Grant Program (CDBG) Reference 24 CFR 91.220(I)(1)

Projects planned with all CDBG funds expected to be available during the year are identified in the Projects Table. The following identifies program income that is available for use that is included in projects to be carried out.

 The total amount of program income that will have been received before the start of the next program year and that has not yet been reprogrammed The amount of proceeds from section 108 loan guarantees that will be used during the year to 	0
address the priority needs and specific objectives identified in the grantee's strategic plan.	0
3. The amount of surplus funds from urban renewal settlements	0
4. The amount of any grant funds returned to the line of credit for which the planned use has not	
been included in a prior statement or plan	0
5. The amount of income from float-funded activities	0
Total Program Income:	0
Other CDBG Requirements	
1. The amount of urgent need activities	0
 The amount of urgent need activities The estimated percentage of CDBG funds that will be used for activities that benefit persons of low and moderate income. Overall Benefit - A consecutive period of one, two or three years may be used to determine that a minimum overall benefit of 70% of CDBG funds is used to benefit persons of low and moderate 	0

HOME Investment Partnership Program (HOME) Reference 24 CFR 91.220(I)(2)

1. A description of other forms of investment being used beyond those identified in Section 92.205 is as follows:

All HOME funds are invested in a manner consistent with 24 CFR 92.205(b)(1). Specifically, HOME

Annual Action Plan 2019 funds are invested in interest-bearing and non-interest-bearing amortizing loans and in deferred loans and grants.

2. A description of the guidelines that will be used for resale or recapture of HOME funds when used for homebuyer activities as required in 92.254, is as follows:

For homebuyer projects where the Program provides HOME funds for low-interest loans for eligible homebuyers to assist with down payment and closing costs on eligible two to four unit owner-occupied properties, the Program uses "recapture" provisions per 92.254(a)(5)(ii). These loans are secured by subordinate mortgages. When properties assisted with HOME funds for this purpose are sold, transferred, or if the primary residency is violated, then the full amount of the loan plus any accrued interest is to be repaid to the Program. Only the direct subsidy (down payment assistance, closing costs, or other HOME assistance provided directly to the homebuyer and/or the difference between the fair market value of the property and the reduced sales price attributable to HOME development assistance) is subject to recapture. However, the recapture amount shall not exceed the amount available from net proceeds. The net proceeds are the sales price minus loan repayment(s) (other than HOME funds) and closing costs. If this repayment occurs during the Home Affordability Period (HAP), then the funds are not considered to be program income. If this repayment occurs after the HAP, then the funds are considered to be program income. The written agreements shall include language that makes it clear that recaptured funds after the HAP shall be considered program income.

When a property owner assisted with HOME funds for this purpose refinances their principal mortgage, the Program shall consider executing a subordination agreement upon receiving a written request with sufficient documentation on current fair market value and proposed refinancing amount. When considering such requests to subordinate its HOME mortgage, the Program shall require that the loan-to-value ratio be no greater than 100%.

3. A description of the guidelines for resale or recapture that ensures the affordability of units acquired with HOME funds? See 24 CFR 92.254(a)(4) are as follows:

Resale Policy for HOME Subsidy on Owner-Occupied Homes: For homebuyer projects which are developed by nonprofits and which have perpetual affordability, the City uses "resale" provisions per 92.254(a)(5)(i) when HOME funds are used. During the HAP, the property must be sold to a low-income homebuyer. The original buyer of the HOME unit shall receive fair return on investment. The Burlington HOME program defines "fair return" by the following formula: Fair Return = Sale Price - Outstanding Mortgage Debt - 75% of the market appreciation (if any) + the capital improvement credit. The Program defines capital improvements as any investment in the house that is not considered maintenance. Items like appliances, flooring, painting, roof, heating systems, electrical or plumbing are considered maintenance and not eligible. Most common capital

improvements are finishing basements, adding decks, garages, sheds, square footage, baths, or upgrades in flooring or kitchens. This definition of "Fair Return" will typically return to the seller their original equity investment if the original purchase price is less than or equal to the sale price to the new buyer. In the event that a HOME "resale" unit sells for less than the original purchase price, then the difference comes from a reduction in the seller's equity (from their down payment and/or reduction of loan principal). This is the equity sharing formula used by both the Champlain Housing Trust and Green Mountain Habitat for Humanity. The Burlington HOME program defines "affordable to a reasonable range of buyers" as a home where the sum of the annual loan principal, interest, taxes, and insurance is less than 33% of the household's annual gross income.

The Program shall not allow the resale of a HOME-assisted unit to a subsequent homebuyer who is not low-income. When a HOME-assisted homeownership unit that is encumbered (through the requirements of another funding source such as the Vermont Housing and Conservation Board ("VHCB")) with covenants ensuring perpetual affordability for households below 80% of area median income is sold, resale provisions ensure compliance with the HOME affordability requirements. HOME funds which go into homebuyer units are typically, but not always, grants. The Program does not recapture the HOME funds unless the VHCB covenants are extinguished and the affordability is no longer ensured. The only scenario where the Program can envision requiring repayment of the above funds is if a) the HAP had expired and b) the statewide funder, the VHCB (which requires permanent (99 Year) affordability), for whatever reason chose to extinguish their covenants and the project effectively was leaving the permanently affordable housing stock.

4. Plans for using HOME funds to refinance existing debt secured by multifamily housing that is rehabilitated with HOME funds along with a description of the refinancing guidelines required that will be used under 24 CFR 92.206(b), are as follows:

Multi-family projects developed by locally-based housing organizations that receive HOME funds for rehabilitation may utilize HOME funds to refinance existing debt, consistent with 24 CFR 92.206(b)(2), if they meet the following guidelines:

- Refinancing is necessary to permit or to continue affordability under 24 CFR 92.252;
- Rehabilitation is the primary eligible activity. A minimum of \$7,500 of rehabilitation per unit is required;
- The grantee must demonstrate management capacity and practices that ensure that the long-term needs of the project can be met, and the targeted population can be served over an extended affordability period;
- The grantee must demonstrate that the new investment is being made to maintain current affordable units, to create greater affordability in current affordable units, or to create additional affordable units;
- The minimum HOME affordability period shall be 15 years, and all HOME-assisted projects

- developed by locally-based housing organizations are required to be perpetually affordable;
- Refinancing will be limited to projects that have previously received an investment of public funds;
- HOME funds may be used for refinancing anywhere in the City of Burlington;
- HOME funds cannot be used to refinance multi-family loans made or insured by any Federal program, including CDBG.

It is the policy of the City of Burlington HOME Program to provide information and otherwise attract eligible persons in the housing market area to available housing constructed or rehabilitated under the HOME Program without regard to race, color, national origin, sex, religion, sexual orientation, familial status, receipt of public assistance, or disability. The City of Burlington HOME Program incorporates the Equal Housing Opportunity logo in its letterhead, press releases and advertisements. For projects where five or more units are being assisted with HOME funds, grantees receiving HOME funds are required to contact one or more of the following agencies before filling vacancies during the HOME affordability period as stated in the HOME Program Loan/Grant agreement: local or State Housing Authority, Community Action agencies, area Mental Health and Developmental Disability agencies, area Office on Aging agencies, area homeless shelters, the Department of Social Welfare, Committee on Temporary Shelter, Vermont Center for Independent Living or any statewide handicapped accessibility clearinghouse, area AIDS service organizations, medical centers, schools, municipalities and any other social service agencies. Any advertisement of vacant rental or ownership units during the HOME affordability period must include the equal housing opportunity logo or statement. Advertising media may include newspapers, radio, television, brochures, leaflets, or simply a sign in a window. Housing borrowers, grantees or property management agents must display the fair housing poster in areas that are accessible to the public. Property owners or their management agents must maintain a file containing a record of all marketing efforts (e.g., copies of newspaper ads, copies of letters). The City's HOME Program monitors compliance as part of its ongoing monitoring process. Where noncompliance is discovered, the HOME Program will provide technical assistance to secure voluntary compliance. If this proves unsuccessful, the HOME Program will refer aggrieved parties to appropriate entities to seek redress.

The City's HOME program uses the HOME affordable homeownership limits provided by HUD for homebuyer assistance and for rehabilitation of owner-occupied single family housing. When using HOME funds with non-profit projects, the City accepts applications on a rolling basis and distributes funds as available to eligible and viable projects. Detailed information on applicant eligibility and how to apply can be found on the CEDO's website. The City does not limit or give preference to HOME applicants or beneficiaries.

Appendix

- 1. Burlington Low/Moderate Income Population by Census Tract & Block Group
- 2. Burlington Census Tract Map

<u>Code</u>	<u>State</u>	<u>County</u>	Neighborhood Revitalization Strategy Area?	Low Income	Low/Mod Income	Low/Mod/M ed Income (LMMI)	Low/Mod Universe	<u>%</u> <u>LM</u> <u>Income/</u> <u>LM Uni</u>	<u>Over</u> 51% <u>L/MI</u>	Tract Over 51% L/MI
Census Tract 1, Block Group 1	VT	Chittenden		940	1225	2075	3050	40.16%	No	No
Census Tract 1, Block Group 2	VT	Chittenden		355	525	705	1200	43.75%	No	No
Census Tract 2, Block Group 1	VT	Chittenden		580	825	1085	1,345	61.34%	Yes	No
Census Tract 2, Block Group 2	VT	Chittenden		160	410	1,320	1,880	21.81%	No	No
Census Tract 2, Block Group 3	VT	Chittenden		105	135	370	700	19.29%	No	No
Census Tract 2, Block Group 4	VT	Chittenden		290	580	925	1,345	43.12%	No	No
Census Tract 3, Block Group 1	VT	Chittenden	Yes	1105	1,585	2,125	2,335	67.88%	Yes	Yes
Census Tract 3, Block Group 2	VT	Chittenden	Yes	470	780	980	1,255	62.15%	Yes	Yes
Census Tract 4, Block Group 1	VT	Chittenden	Yes	930	1130	1305	1,330	84.96%	Yes	Yes
Census Tract 4, Block Group 2	VT	Chittenden	Yes	635	960	1,100	1,130	84.96%	Yes	Yes
Census Tract 4, Block Group 3	VT	Chittenden	Yes	345	520	730	760	68.42%	Yes	Yes
Census Tract 5, Block Group 1	VT	Chittenden	Yes	750	925	1100	1110	83.33%	Yes	Yes
Census Tract 5, Block Group 2	VT	Chittenden	Yes	1,525	1,645	1,820	1,965	83.72%	Yes	Yes
Census Tract 5, Block Group 3	VT	Chittenden	Yes	905	1,050	1,125	1,190	88.24%	Yes	Yes
Census Tract 6, Block Group 1	VT	Chittenden	Yes	1,465	1,945	2,280	2,795	69.59%	Yes	Yes
Census Tract 6, Block Group 2	VT	Chittenden	Yes	820	1,060	1,210	1,450	73.10%	Yes	Yes
Census Tract 8, Block Group 1	VT	Chittenden		745	1,125	1,510	2,070	54.35%	Yes	No
Census Tract 8, Block Group 2	VT	Chittenden		70	140	220	590	23.73%	No	No
Census Tract 9, Block Group 1	VT	Chittenden		165	205	265	515	39.81%	No	Yes
Census Tract 9, Block Group 2	VT	Chittenden		430	505	570	735	68.71%	Yes	Yes
Census Tract 9, Block Group 3	VT	Chittenden		600	750	850	885	84.75%	Yes	Yes
Census Tract 10, Block Group 1	VT	Chittenden	Yes	590	725	905	1,240	58.47%	Yes	Yes
Census Tract 10, Block Group 2	VT	Chittenden	Yes	655	885	980	1,075	82.33%	Yes	Yes
Census Tract 11, Block Group 1	VT	Chittenden		415	655	905	1,395	46.95%	No	No
Census Tract 11, Block Group 2	VT	Chittenden		165	255	455	770	33.12%	No	No
Census Tract 39, Block Group 1	VT	Chittenden		250	360	440	865	41.62%	No	Yes
Census Tract 39, Block Group 2	VT	Chittenden		285	300	365	520	57.69%	Yes	Yes
Census Tract 39, Block Group 3	VT	Chittenden		20	20	20	30	66.67%	Yes	Yes
CITYWIDE				15,770	21,225	27,740	35,530	59.74%	Yes	Yes

TIGERweb

